

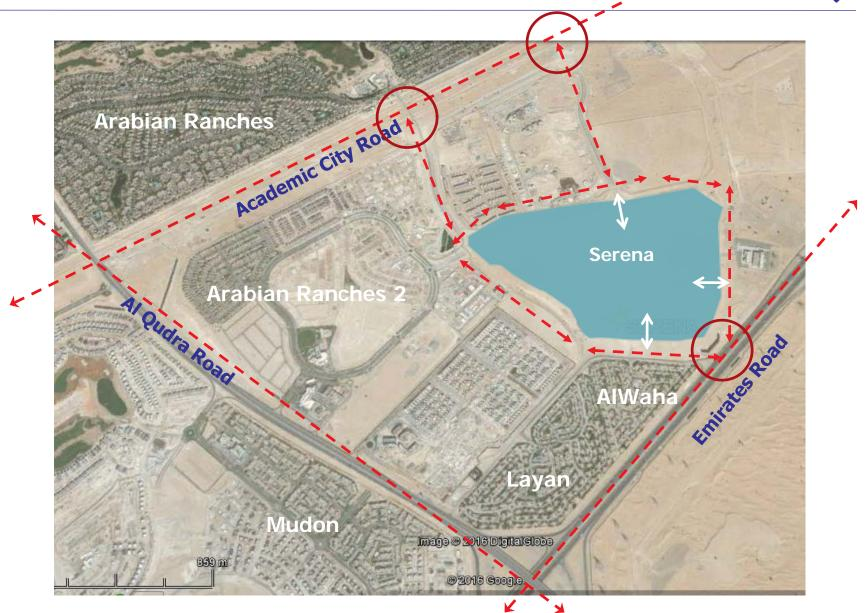
Master plan view





Project Location and Access





Project Master Plan





Type A

3 Bedroom + Maid Semi Detached





GROUND LEVEL



FIRST LEVEL

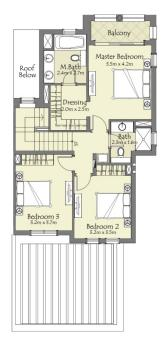
Area: 2,271 sq. ft.

3 Bedroom + Maid Townhouse - End





GROUND LEVEL

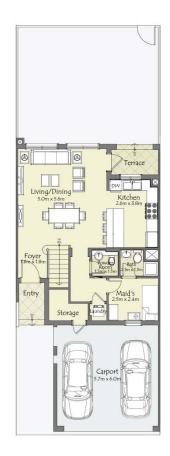


FIRST LEVEL

Area: 1,936 sq. ft.

3 Bedroom + Maid Townhouse - Middle





GROUND LEVEL



FIRST LEVEL

Area: 1,820 sq. ft.

Type D+

2 Bedroom + Maid Townhouse - Middle





GROUND LEVEL



FIRST LEVEL

Area: 1,513 sq. ft.

Portuguese Theme and Architecture











Perspectives – Community Center & Lifestyle Plaza





Perspectives – Lifestyle Plaza





Perspectives – Semi Detached





Perspectives – Semi Detached





Perspectives – Townhouse





Perspectives – Townhouse





Perspectives – Interiors





Perspectives – Interiors





Perspectives – Interiors



