
SOUTH BEACH HOLIDAY HOMES

FLOOR PLAN







FLOOR PLAN 1. All dimensions are in imperial and metric, and measured from finish to finish excluding construction tolerances. 2. All materials, dimensions, and drawings are approximate only. 3. Information is subject to change without notice, at developer's absolute discretion. 4. Actual area may vary from the stated area. 5. Drawings not to scale. 6. All images used are for illustrative purposes only and do not represent the actual size, features, specifications, fittings, and furnishings. 7. The developer reserves the right to make revisions / alterations, at it's absolute discretion, without any liability whatsoever.

EMAAR BEACHFRONT

SOUTH BEACH HOLIDAY HOMES




PALM ISLAND




DUBAI EYE

27 FLOORS G + M + 6P + 27



DUBAI MARINA





BURJ AL ARAB

ΜΑΡΙΝΑ VISTA <u>by</u> EMAAR

SOUTH BEACH HOLIDAY HOMES

TOWER 1

1 BEDROOM TYPE 1

LEVEL P2-P5

UNIT 06 & 07

SUITE AREA

685.55 SQ.FT.

45.75 SQ.FT.

BALCONY AREA

TOTAL AREA

731.30 SQ.FT.

KEY PLAN

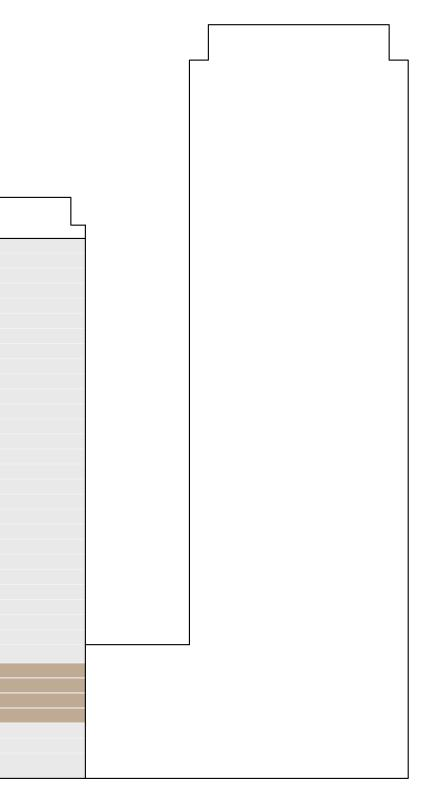
06 04 02 7

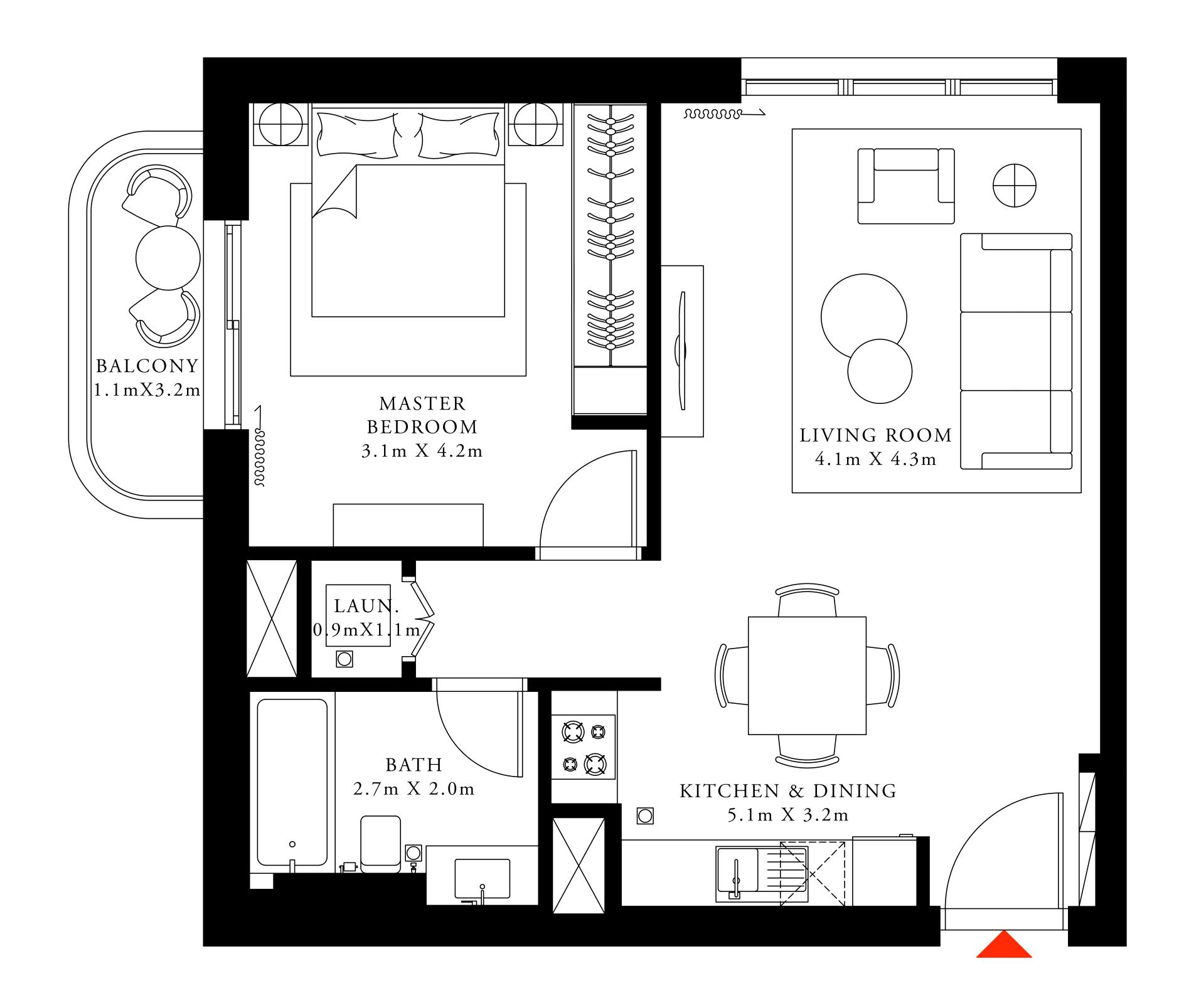
FLOOR PLAN 1. All dimensions are in imperial and metric, and measured from finish to finish excluding construction tolerances. 2. All materials, dimensions, and drawings are approximate only. 3. Information is subject to change without notice, at developer's absolute discretion. 4. Actual area may vary from the stated area. 5. Drawings not to scale. 6. All images used are for illustrative purposes only and do not represent the actual size, features, specifications, fittings, and furnishings. 7. The developer reserves the right to make revisions / alterations, at it's absolute discretion, without any liability whatsoever.

63.69 SQ.M.

4.25 SQ.M.

67.94 SQ.M.







SOUTH BEACH HOLIDAY HOMES

TOWER 1

1 BEDROOM TYPE 1

LEVEL 02-27

UNIT 06 & 07

SUITE AREA

685.55 SQ.FT.

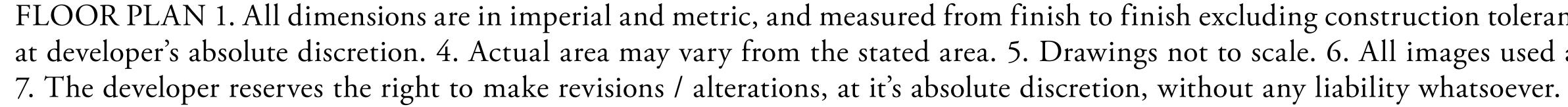
BALCONY AREA

TOTAL AREA

731.30 SQ.FT.

45.75 SQ.FT.

KEY PLAN

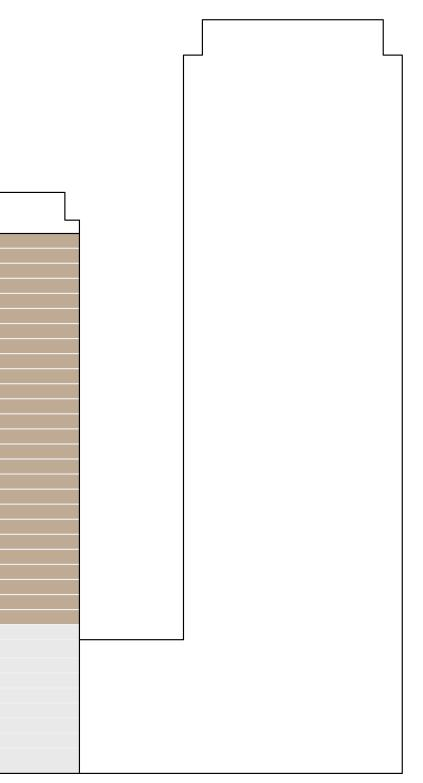


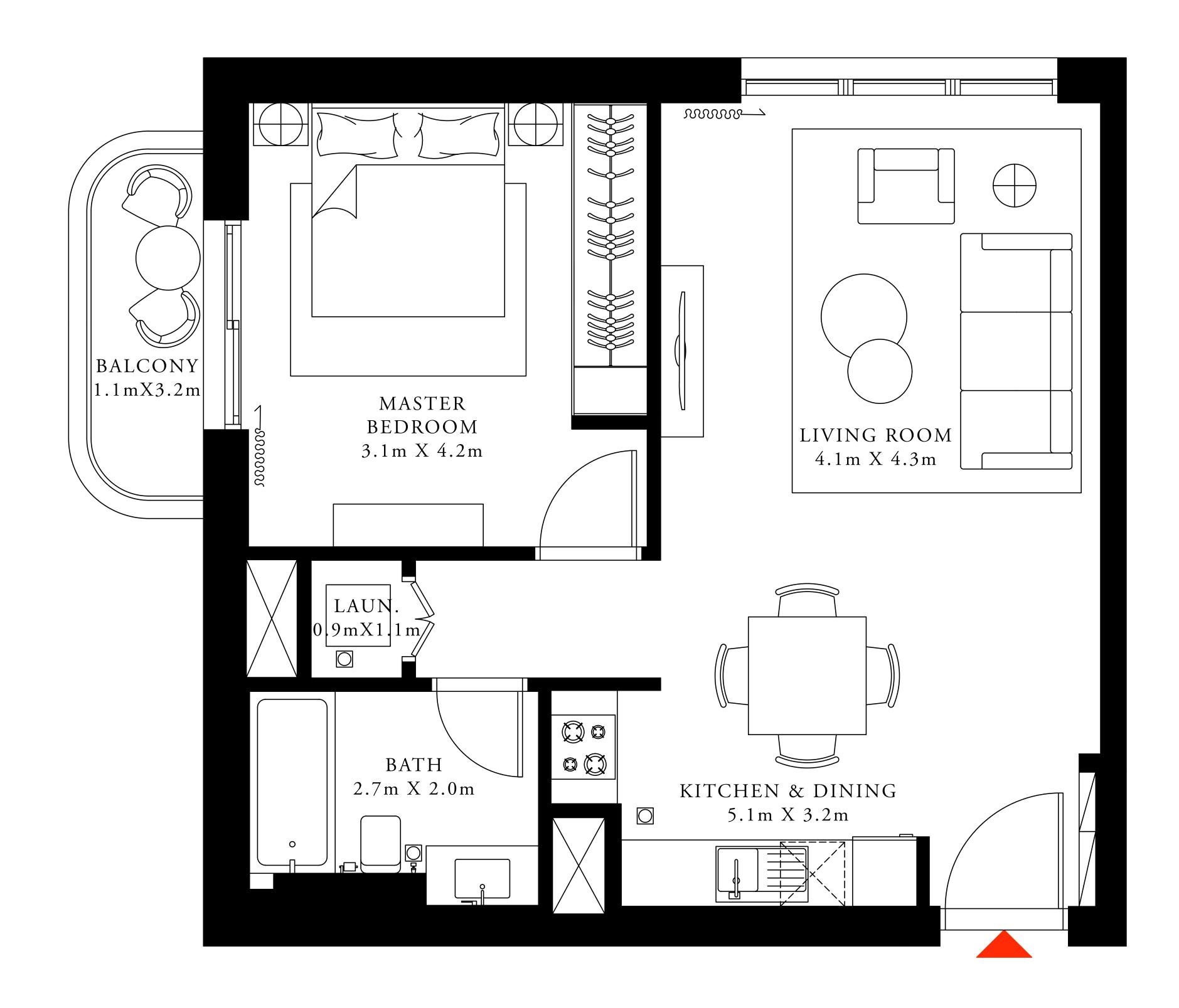
63.69 SQ.M.

4.25 SQ.M.

67.94 SQ.M.

KEY SECTION







SOUTH BEACH HOLIDAY HOMES

TOWER 1

1 BEDROOM TYPE 2

| | LEVEL | P 1 | UNIT 05 |
|-----|------------|--------------|---------|
| S | UITE AREA | 708.70 SQ.FT | D |
| BAI | LCONY AREA | 117.00 SQ.FT | • |
| T | OTAL AREA | 825.70 SQ.FT | , D |

LEVEL P6 & 01 UNIT 05

117.00 SQ.FT.

824.62 SQ.FT.

SUITE AREA 707.62 SQ.FT.

BALCONY AREA

TOTAL AREA

KEY PLAN

05 04 02 Ν

FLOOR PLAN 1. All dimensions are in imperial and metric, and measured from finish to finish excluding construction tolerances. 2. All materials, dimensions, and drawings are approximate only. 3. Information is subject to change without notice, at developer's absolute discretion. 4. Actual area may vary from the stated area. 5. Drawings not to scale. 6. All images used are for illustrative purposes only and do not represent the actual size, features, specifications, fittings, and furnishings. 7. The developer reserves the right to make revisions / alterations, at it's absolute discretion, without any liability whatsoever.



65.84 SQ.M.

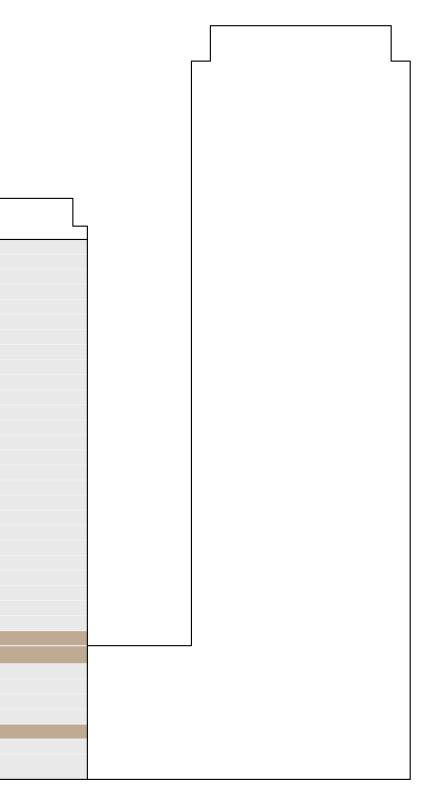
10.87 SQ.M.

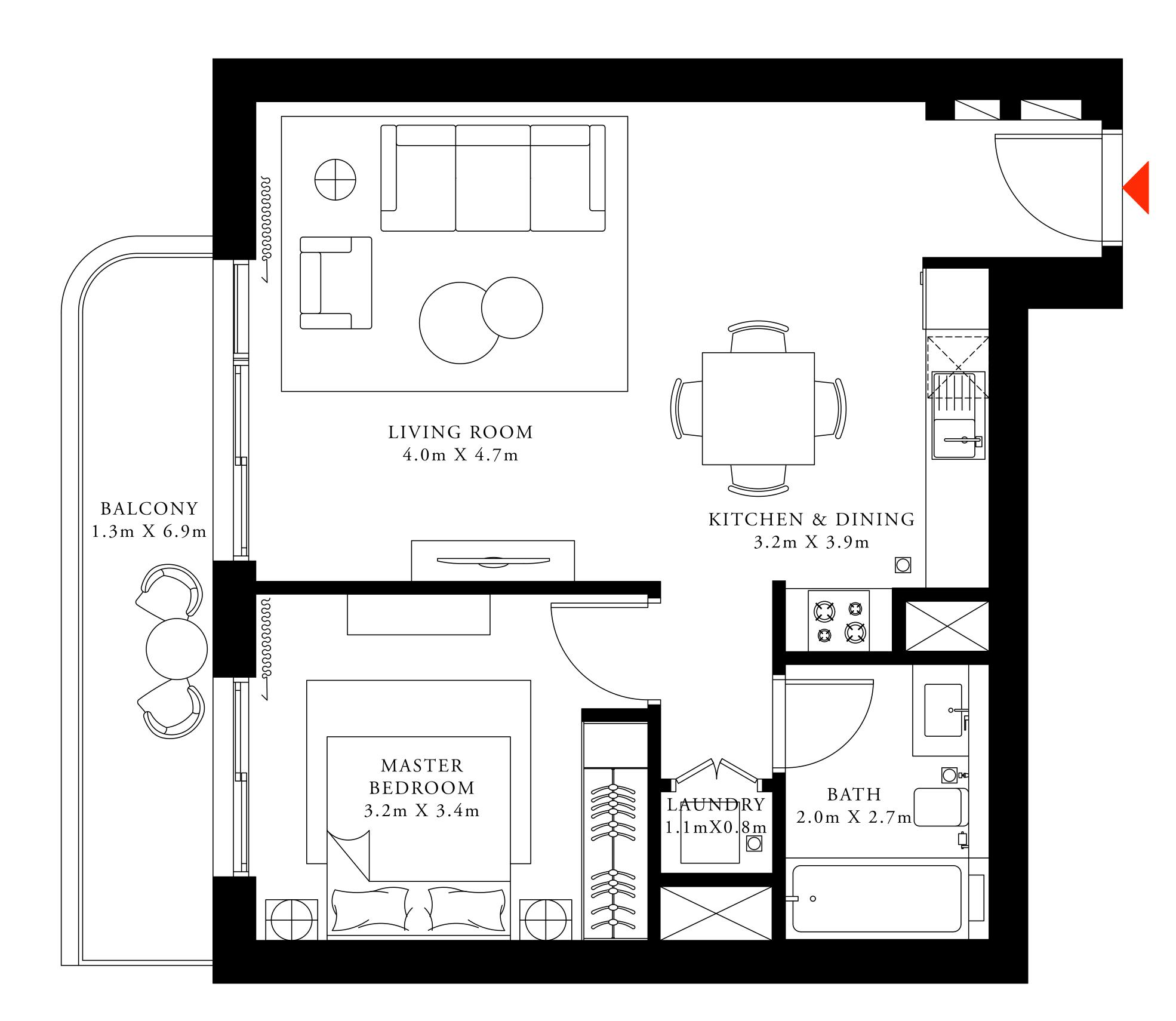
76.71 SQ.M.

65.74 SQ.M.

10.87 SQ.M.

76.61 SQ.M.









SOUTH BEACH HOLIDAY HOMES

TOWER 1

1 BEDROOM TYPE 2

LEVEL P2-P5

UNIT 05

SUITE AREA 708.70 SQ.FT. BALCONY AREA 117.00 SQ.FT. TOTAL AREA 825.70 SQ.FT.

KEY PLAN

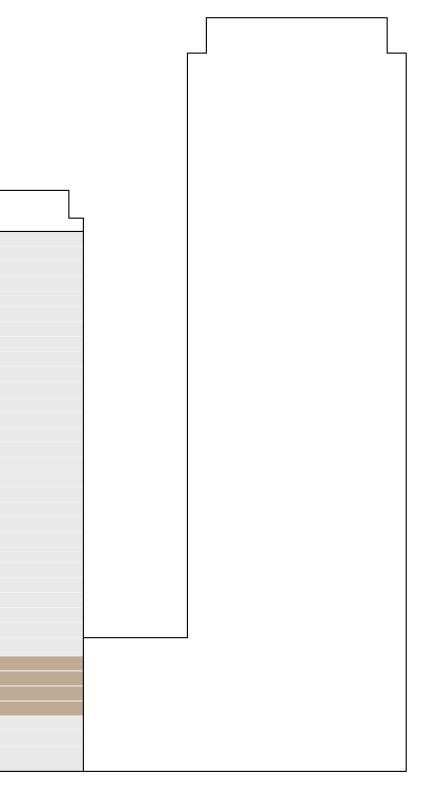
06 05 0402 _____

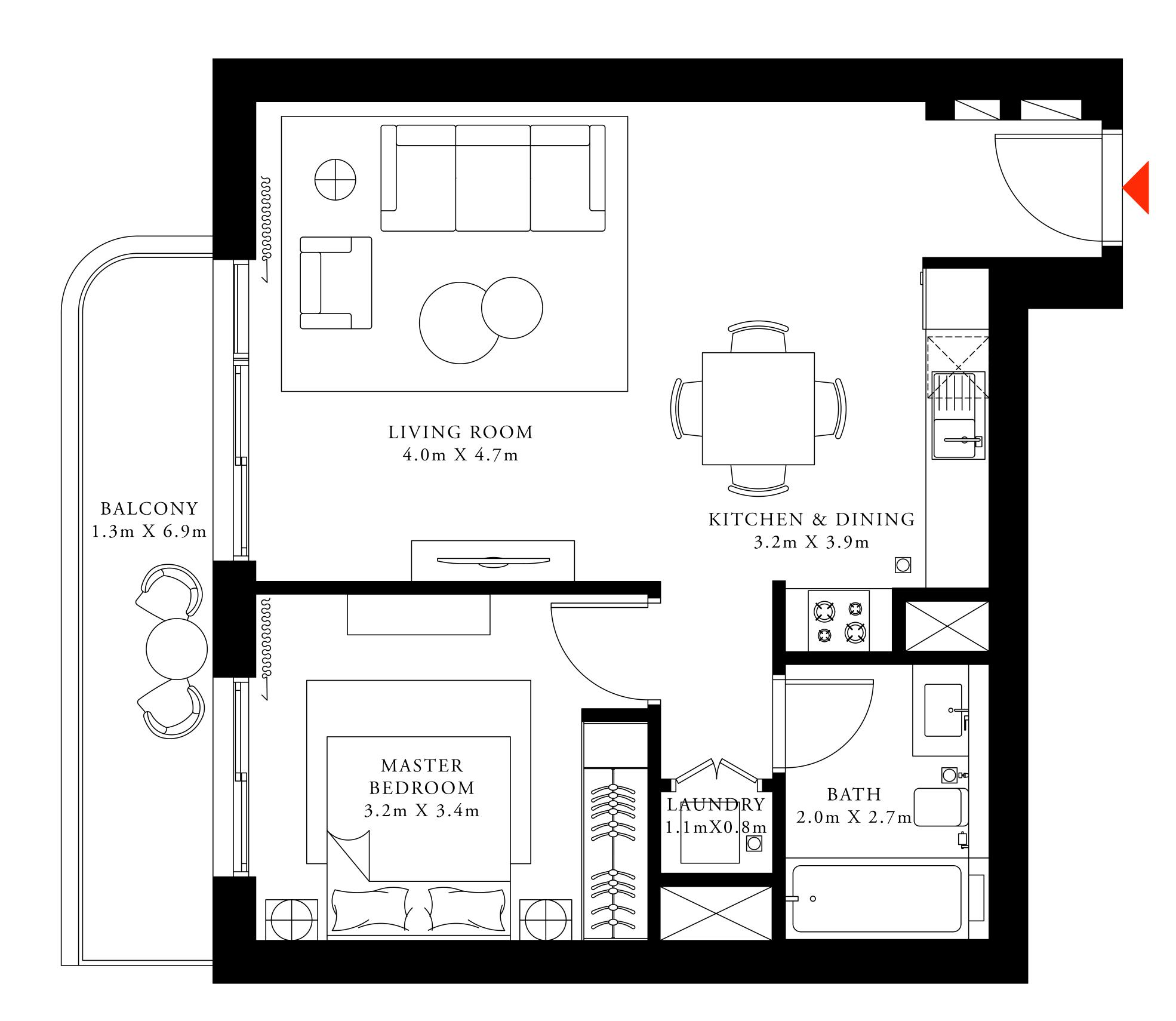
FLOOR PLAN 1. All dimensions are in imperial and metric, and measured from finish to finish excluding construction tolerances. 2. All materials, dimensions, and drawings are approximate only. 3. Information is subject to change without notice, at developer's absolute discretion. 4. Actual area may vary from the stated area. 5. Drawings not to scale. 6. All images used are for illustrative purposes only and do not represent the actual size, features, specifications, fittings, and furnishings. 7. The developer reserves the right to make revisions / alterations, at it's absolute discretion, without any liability whatsoever.

65.84 SQ.M.

10.87 SQ.M.

76.71 SQ.M.









SOUTH BEACH HOLIDAY HOMES

TOWER 1

1 BEDROOM TYPE 2

LEVEL 02-27

UNIT 05 & 08

SUITE AREA

708.70 SQ.FT.

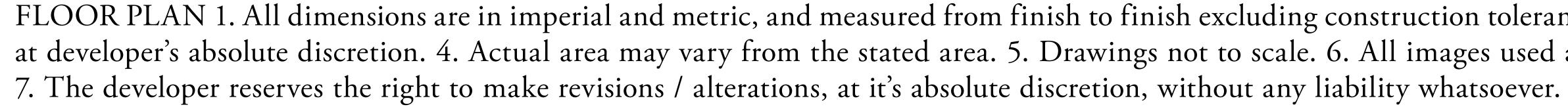
BALCONY AREA

117.00 SQ.FT.

TOTAL AREA

825.70 SQ.FT.

KEY PLAN

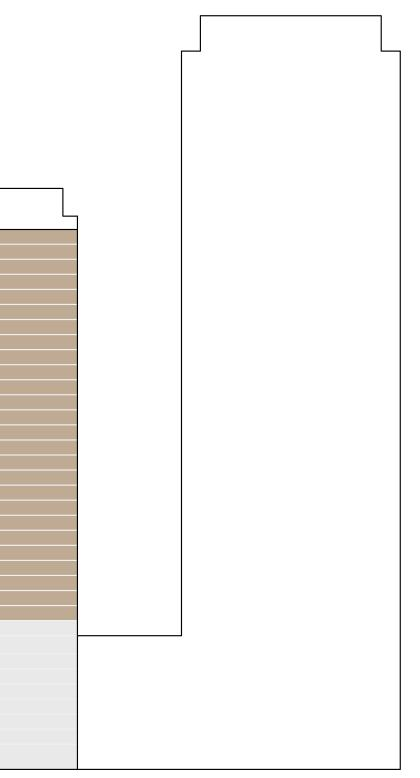



65.84 SQ.M.

10.87 SQ.M.

76.71 SQ.M.

KEY SECTION









SOUTH BEACH HOLIDAY HOMES

TOWER 1

1 BEDROOM TYPE 3

LEVEL P1,P6 & 01 UNIT 04

| SUITE AREA | 711.28 SQ.FT. |
|--------------|---------------|
| BALCONY AREA | 147.47 SQ.FT. |
| TOTAL AREA | 858.75 SQ.FT. |

KEY PLAN

05 02 Ν

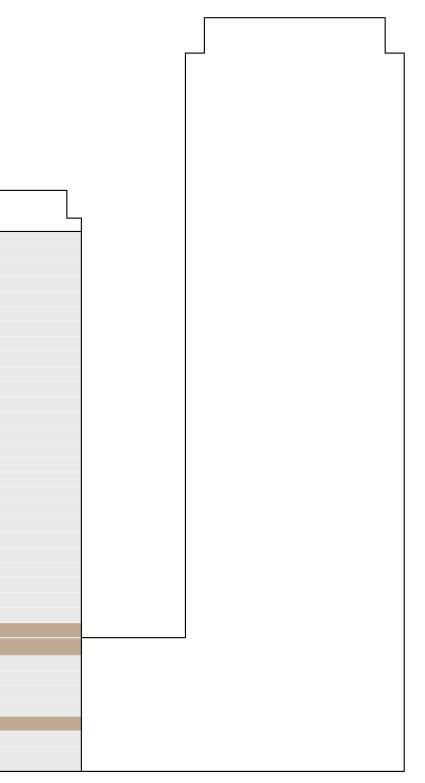
FLOOR PLAN 1. All dimensions are in imperial and metric, and measured from finish to finish excluding construction tolerances. 2. All materials, dimensions, and drawings are approximate only. 3. Information is subject to change without notice, at developer's absolute discretion. 4. Actual area may vary from the stated area. 5. Drawings not to scale. 6. All images used are for illustrative purposes only and do not represent the actual size, features, specifications, fittings, and furnishings. 7. The developer reserves the right to make revisions / alterations, at it's absolute discretion, without any liability whatsoever.

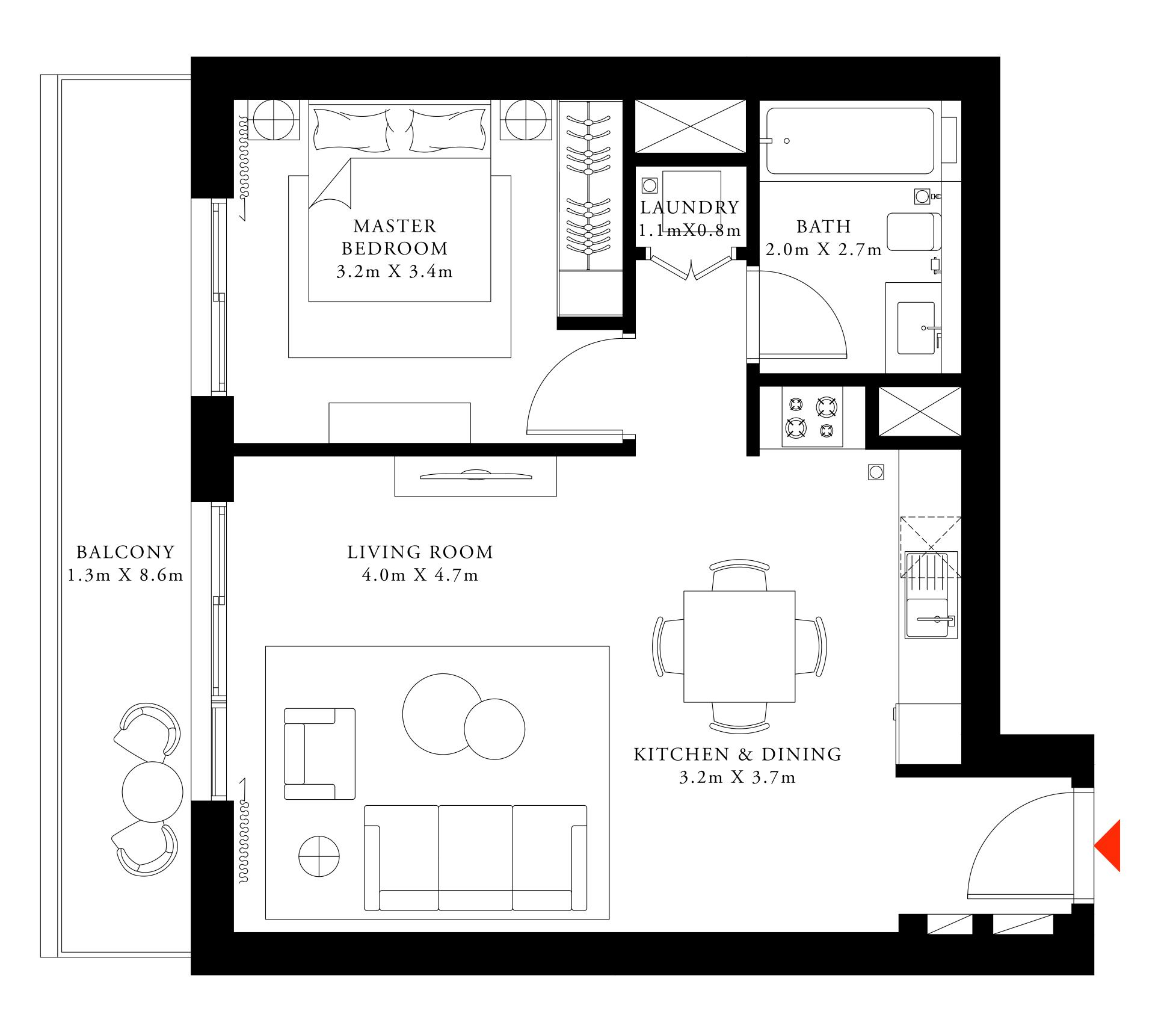


66.08 SQ.M.

13.70 SQ.M.

79.78 SQ.M.







SOUTH BEACH HOLIDAY HOMES

TOWER 1

1 BEDROOM TYPE 3


LEVEL P2-P5

UNIT 04

| SUITE AREA | 711.28 SQ.FT. |
|--------------|---------------|
| BALCONY AREA | 147.47 SQ.FT. |
| TOTAL AREA | 858.75 SQ.FT. |

KEY PLAN

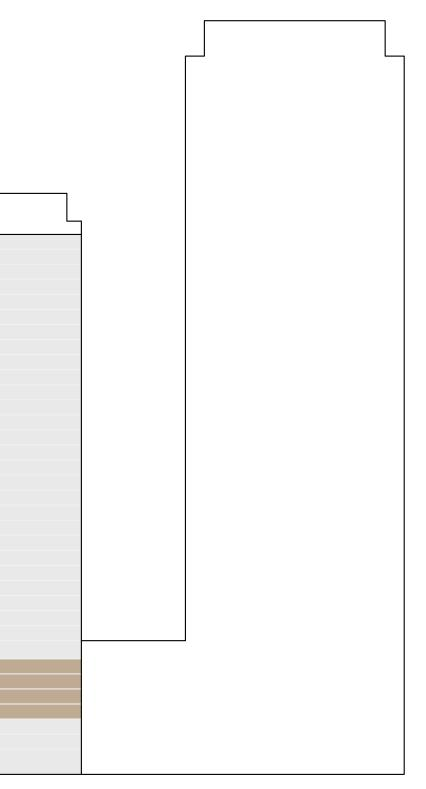
FLOOR PLAN 1. All dimensions are in imperial and metric, and measured from finish to finish excluding construction tolerances. 2. All materials, dimensions, and drawings are approximate only. 3. Information is subject to change without notice, at developer's absolute discretion. 4. Actual area may vary from the stated area. 5. Drawings not to scale. 6. All images used are for illustrative purposes only and do not represent the actual size, features, specifications, fittings, and furnishings. 7. The developer reserves the right to make revisions / alterations, at it's absolute discretion, without any liability whatsoever.

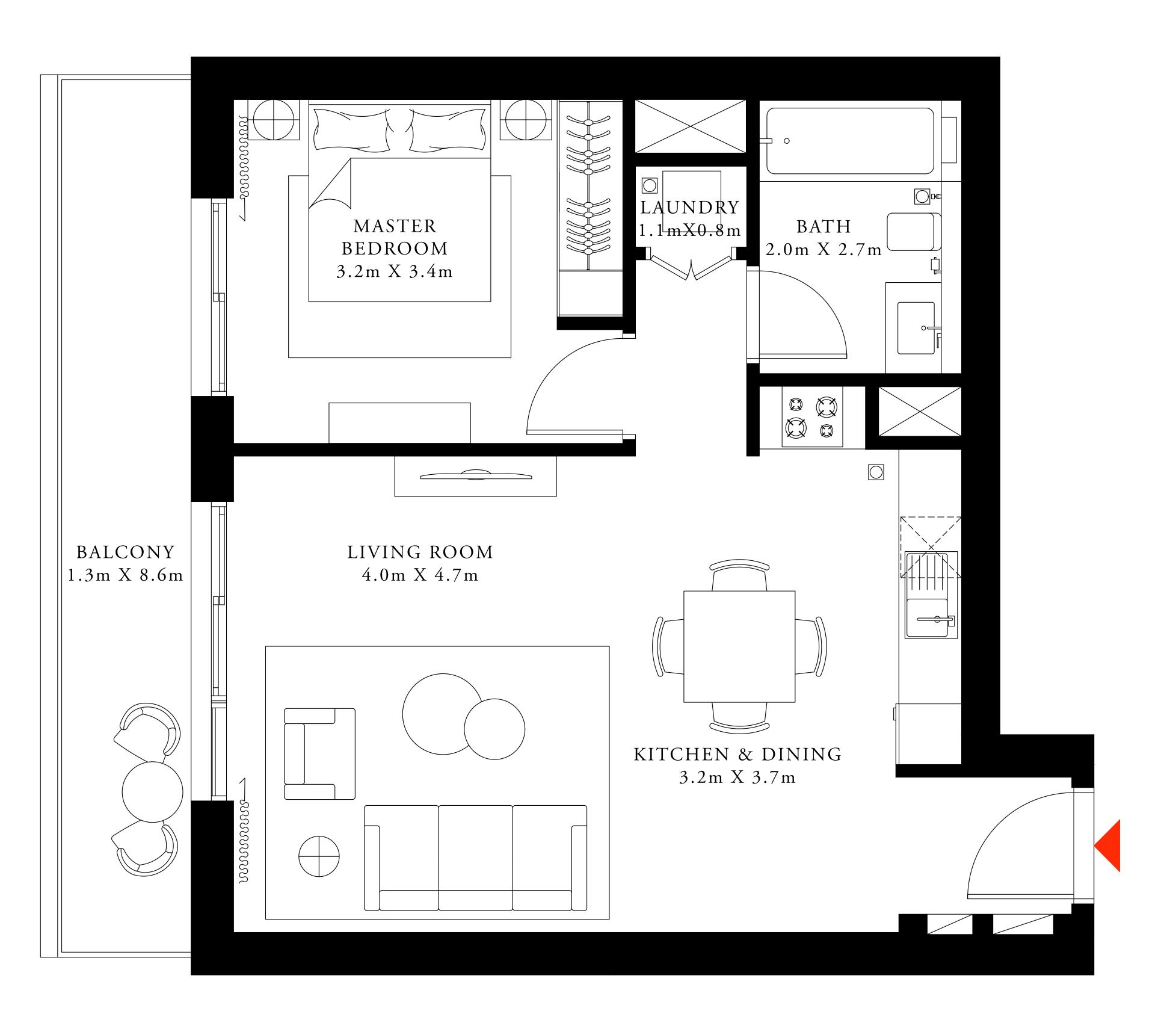


66.08 SQ.M.

13.70 SQ.M.

79.78 SQ.M.







SOUTH BEACH HOLIDAY HOMES

TOWER 1

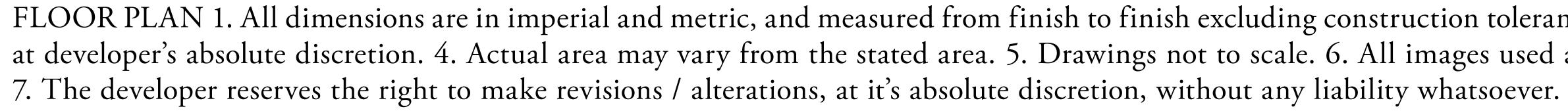
1 BEDROOM TYPE 3

LEVEL 02-27

UNIT 04

SUITE AREA 711.60 SQ.FT. BALCONY AREA 147.47 SQ.FT. TOTAL AREA 859.07 SQ.FT.

KEY PLAN



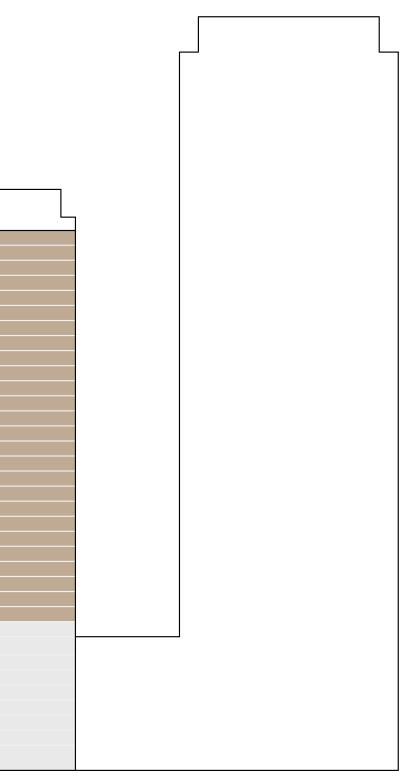



66.11 SQ.M.

13.70 SQ.M.

79.81 SQ.M.

KEY SECTION







SOUTH BEACH HOLIDAY HOMES

TOWER 1

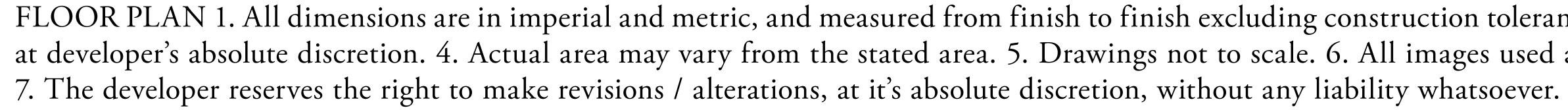
1 BEDROOM TYPE 4

LEVEL 02-27

UNIT 09

SUITE AREA 723.23 SQ.FT. BALCONY AREA 147.47 SQ.FT. TOTAL AREA 870.70 SQ.FT.

KEY PLAN




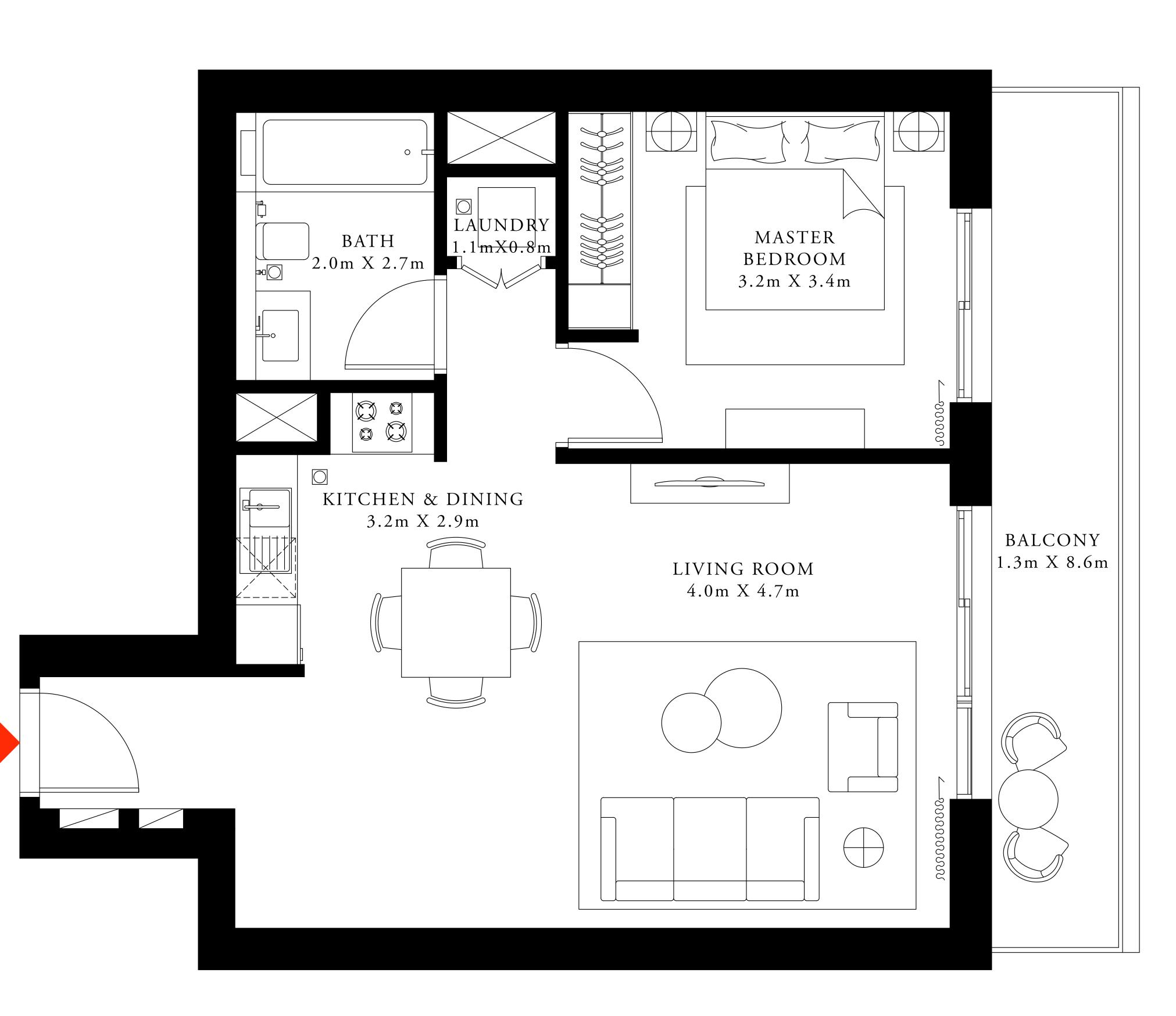
67.19 SQ.M.

13.70 SQ.M.

80.89 SQ.M.

KEY SECTION









SOUTH BEACH HOLIDAY HOMES

TOWER 1

2 BEDROOM TYPE 1

| | LEVEL P1 | & P6 | UNIT 02 |
|-----------|----------|---------------|--|
| SUITE AR | EA | 995.23 SQ.FT. | . 9 |
| BALCONY A | REA | 152.20 SQ.FT. | . 1 |
| TOTAL AR | EA | 1147.43 SQ.FT | . 1(|
| | LEVEL | 01 | UNIT 02 |
| SUITE AR | EA | 996.95 SQ.FT. | . 9 |
| BALCONY A | REA | 152.20 SQ.FT. | . 1 |
| TOTAL AR | EA | 1149.15 SQ.FT | 1 |
| KEY PLA | Ν | | ΚE |
| | | | |
| 05 04 03 | | | $\begin{array}{ c c c c c c c c c c c c c c c c c c c$ |

02

N

FLOOR PLAN 1. All dimensions are in imperial and metric, and measured from finish to finish to finish excluding construction tolerances. 2. All materials, dimensions, and drawings are approximate only. 3. Information is subject to change without notice, at developer's absolute discretion. 4. Actual area may vary from the stated area. 5. Drawings not to scale. 6. All images used are for illustrative purposes only and do not represent the actual size, features, specifications, fittings, and furnishings. 7. The developer reserves the right to make revisions / alterations, at it's absolute discretion, without any liability whatsoever.



92.46 SQ.M.

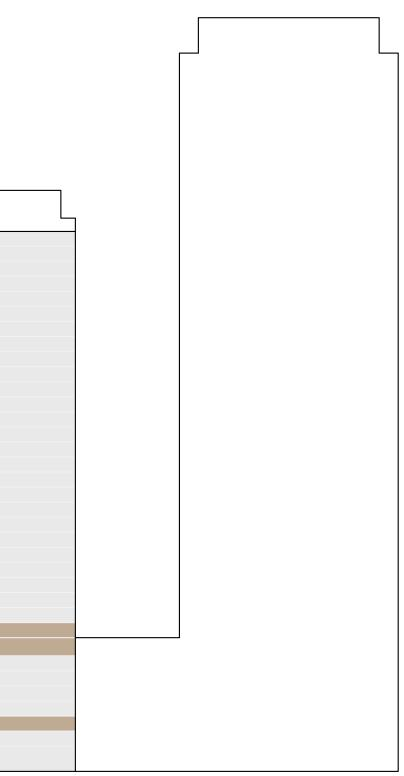
14.14 SQ.M.

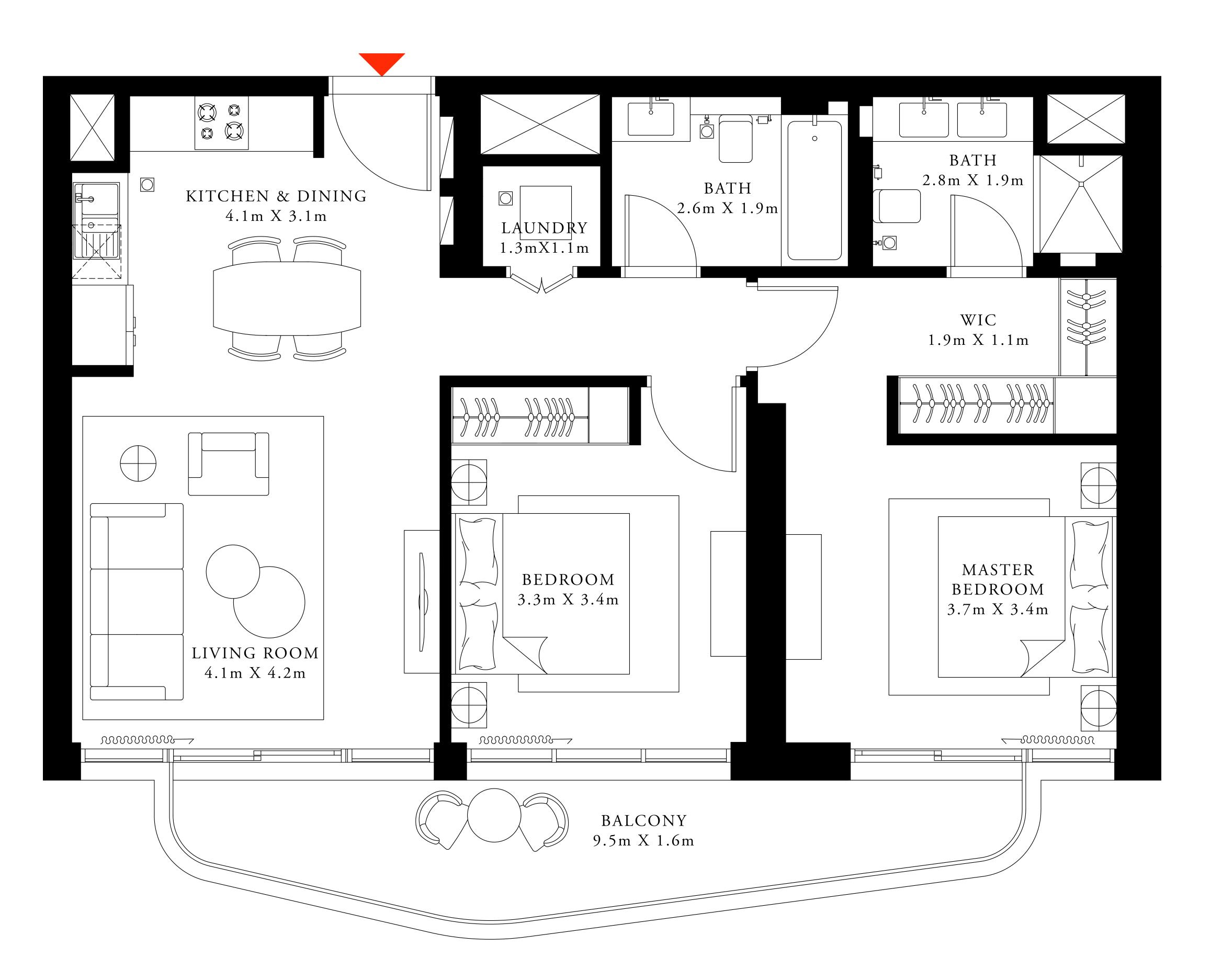
106.60 SQ.M.

92.62 SQ.M.

14.14 SQ.M.

106.76 SQ.M.







SOUTH BEACH HOLIDAY HOMES

TOWER 1

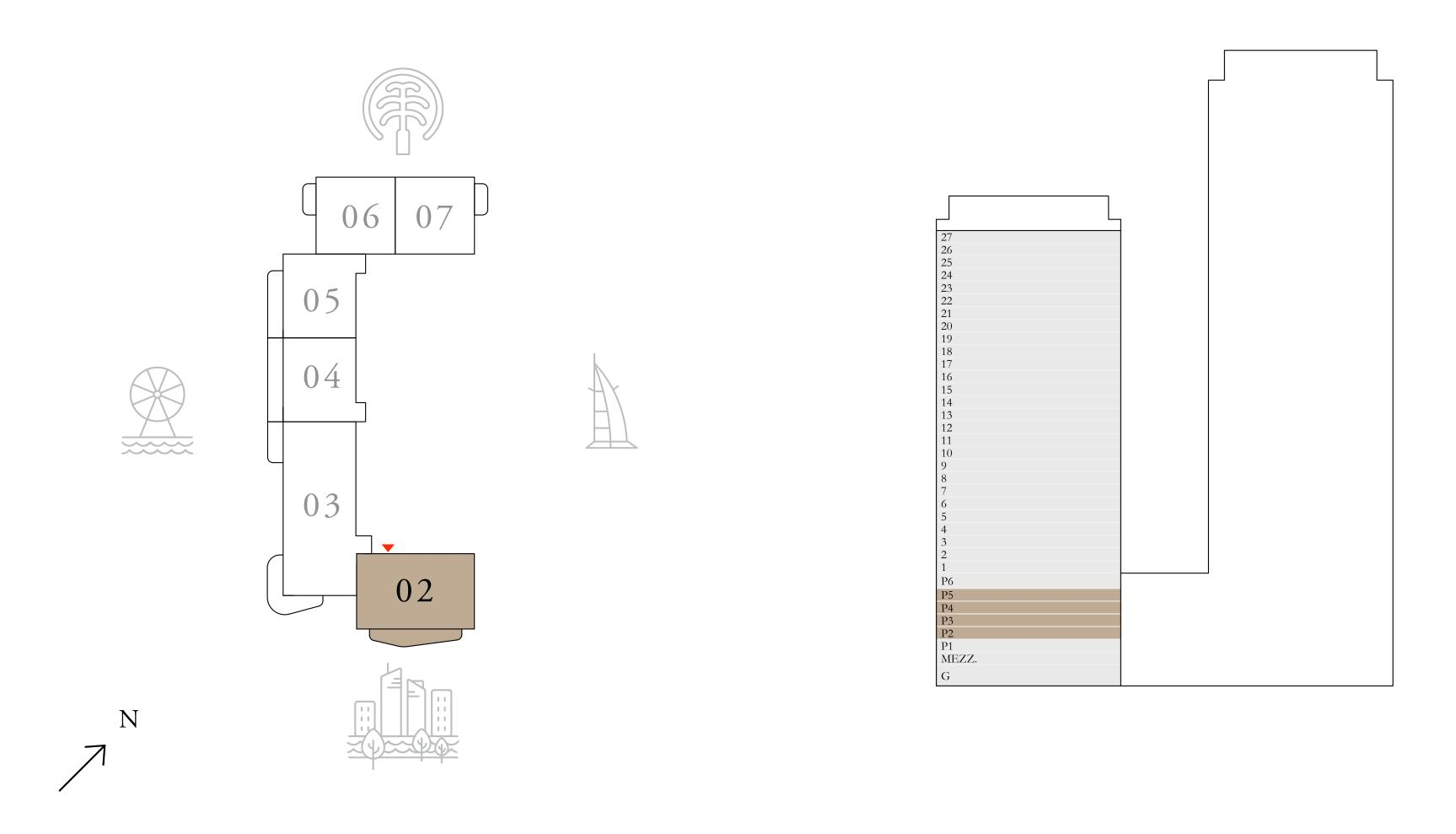
2 BEDROOM TYPE 1

LEVEL P2-P5

UNIT 02

| SUITE AREA | 995.23 SQ.FT. |
|--------------|----------------|
| BALCONY AREA | 152.20 SQ.FT. |
| TOTAL AREA | 1147.43 SQ.FT. |

KEY PLAN



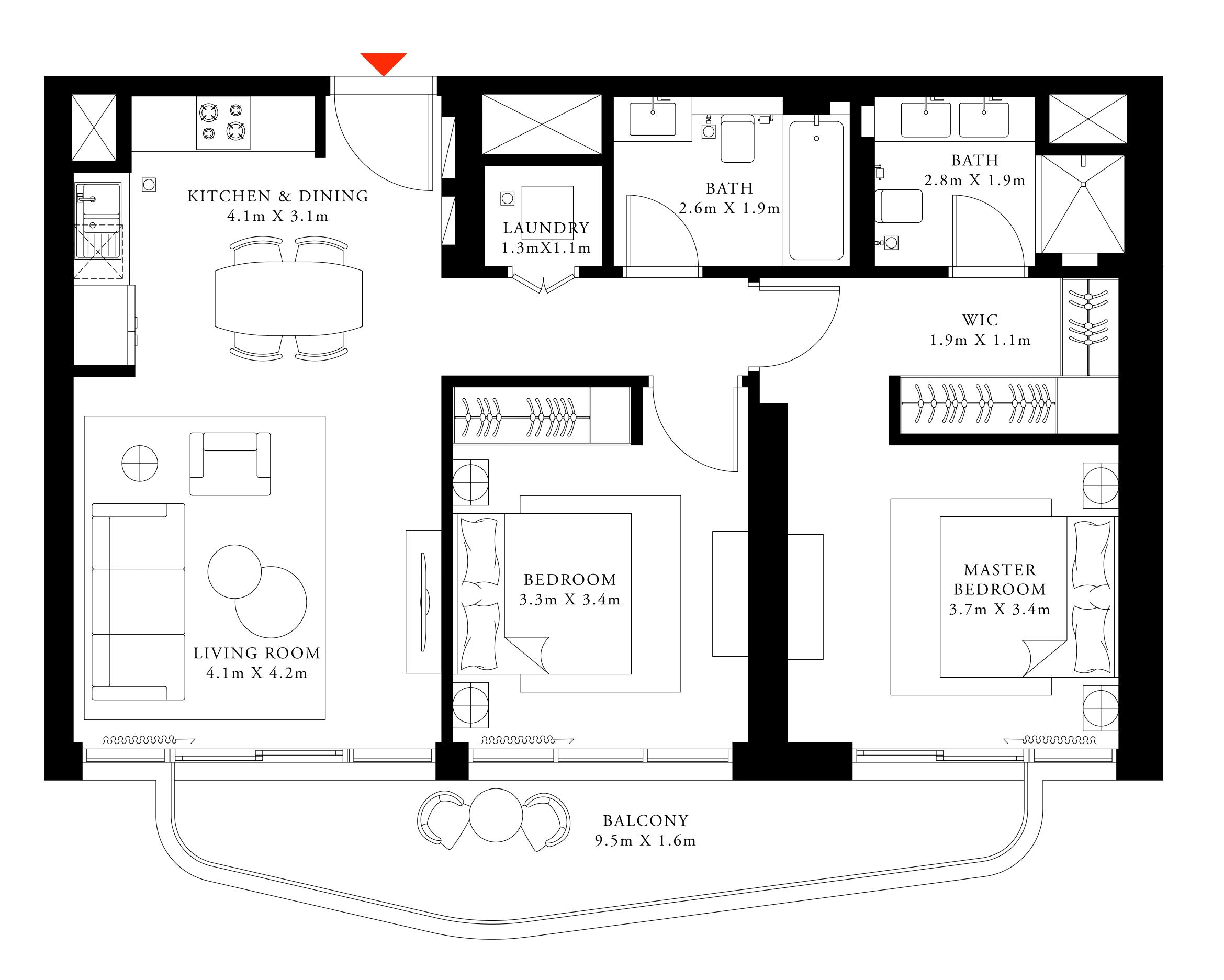
7. The developer reserves the right to make revisions / alterations, at it's absolute discretion, without any liability whatsoever.

92.46 SQ.M.

14.14 SQ.M.

106.60 SQ.M.

KEY SECTION





SOUTH BEACH HOLIDAY HOMES

TOWER 1

2 BEDROOM TYPE 1

LEVEL 02-27

UNIT 02

SUITE AREA

996.20 SQ.FT.

BALCONY AREA

TOTAL AREA

1148.40 SQ.FT.

152.20 SQ.FT.

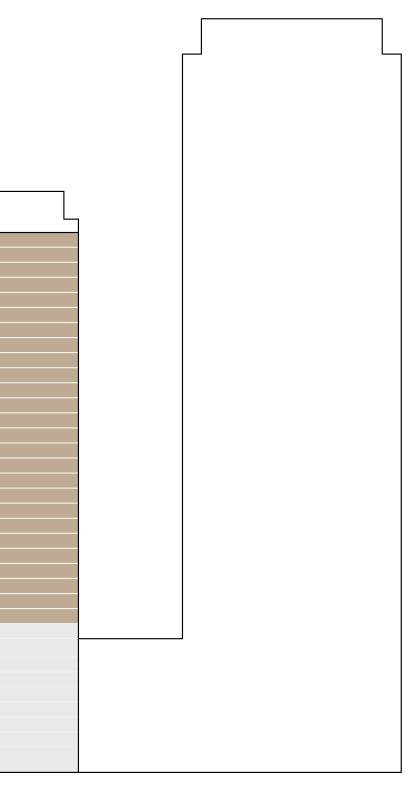
KEY PLAN

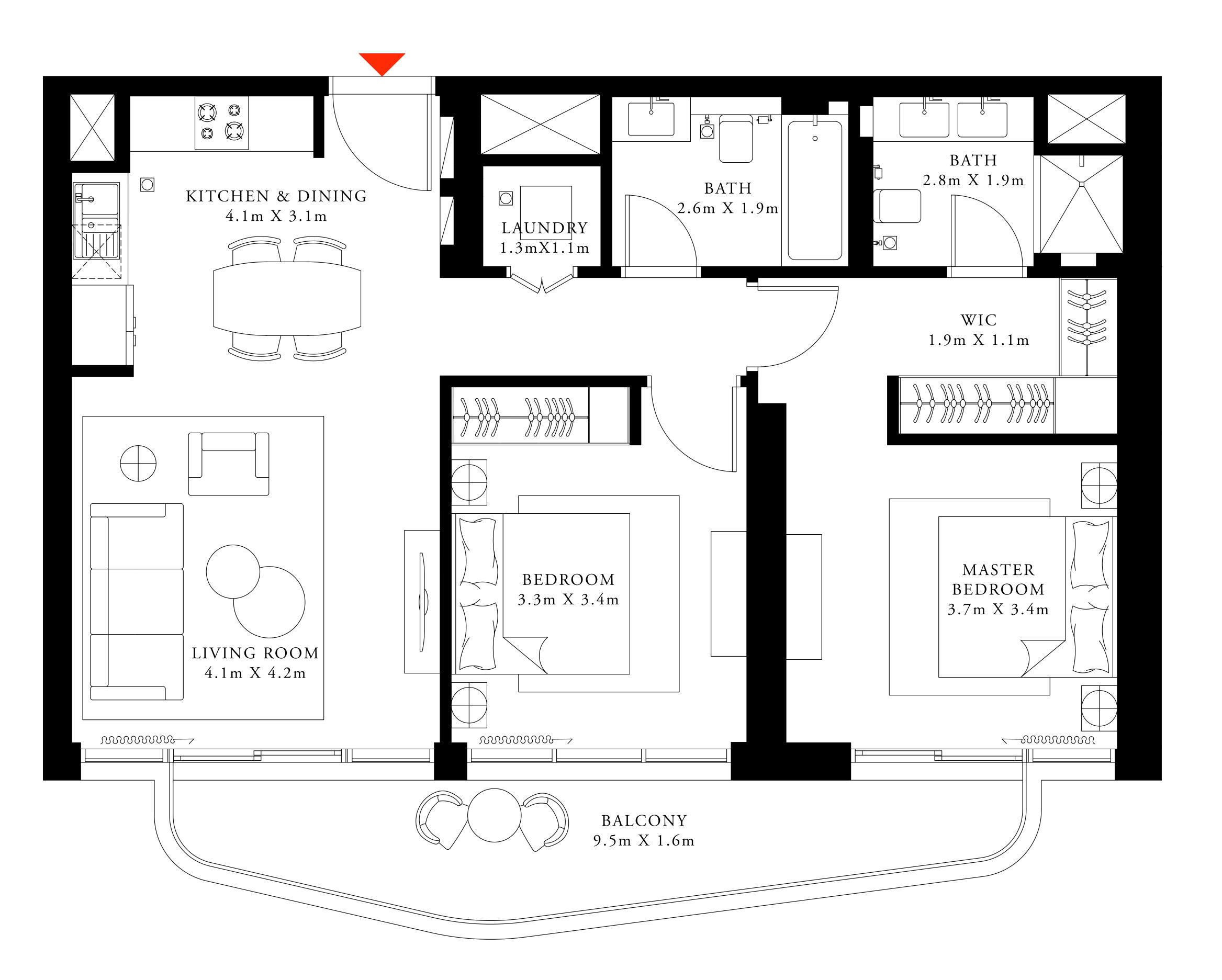
FLOOR PLAN 1. All dimensions are in imperial and metric, and measured from finish to finish to finish excluding construction tolerances. 2. All materials, dimensions, and drawings are approximate only. 3. Information is subject to change without notice, at developer's absolute discretion. 4. Actual area may vary from the stated area. 5. Drawings not to scale. 6. All images used are for illustrative purposes only and do not represent the actual size, features, specifications, fittings, and furnishings. 7. The developer reserves the right to make revisions / alterations, at it's absolute discretion, without any liability whatsoever.

92.55 SQ.M.

14.14 SQ.M.

106.69 SQ.M.







SOUTH BEACH HOLIDAY HOMES

TOWER 1

2 BEDROOM TYPE 2

LEVEL 02-27

UNIT 01

| SUITE AREA | 1108.90 SQ.FT. | 1 |
|--------------|----------------|---|
| BALCONY AREA | 168.13 SQ.FT. | |
| TOTAL AREA | 1277.03 SQ.FT. | 1 |

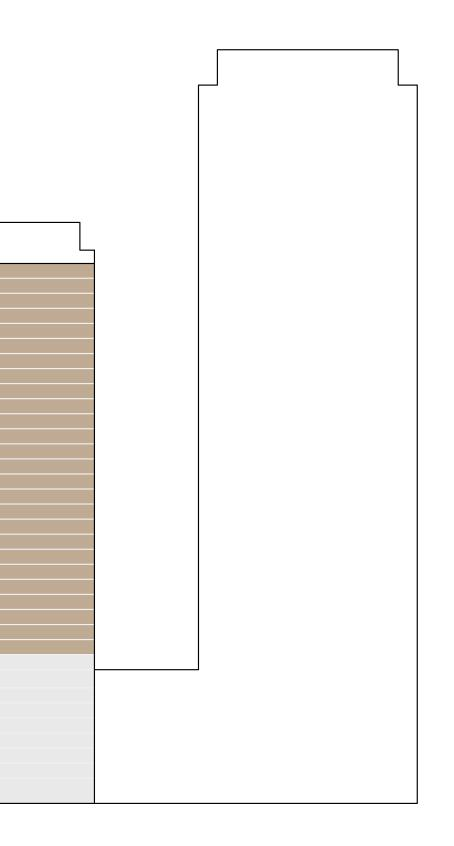
KEY PLAN

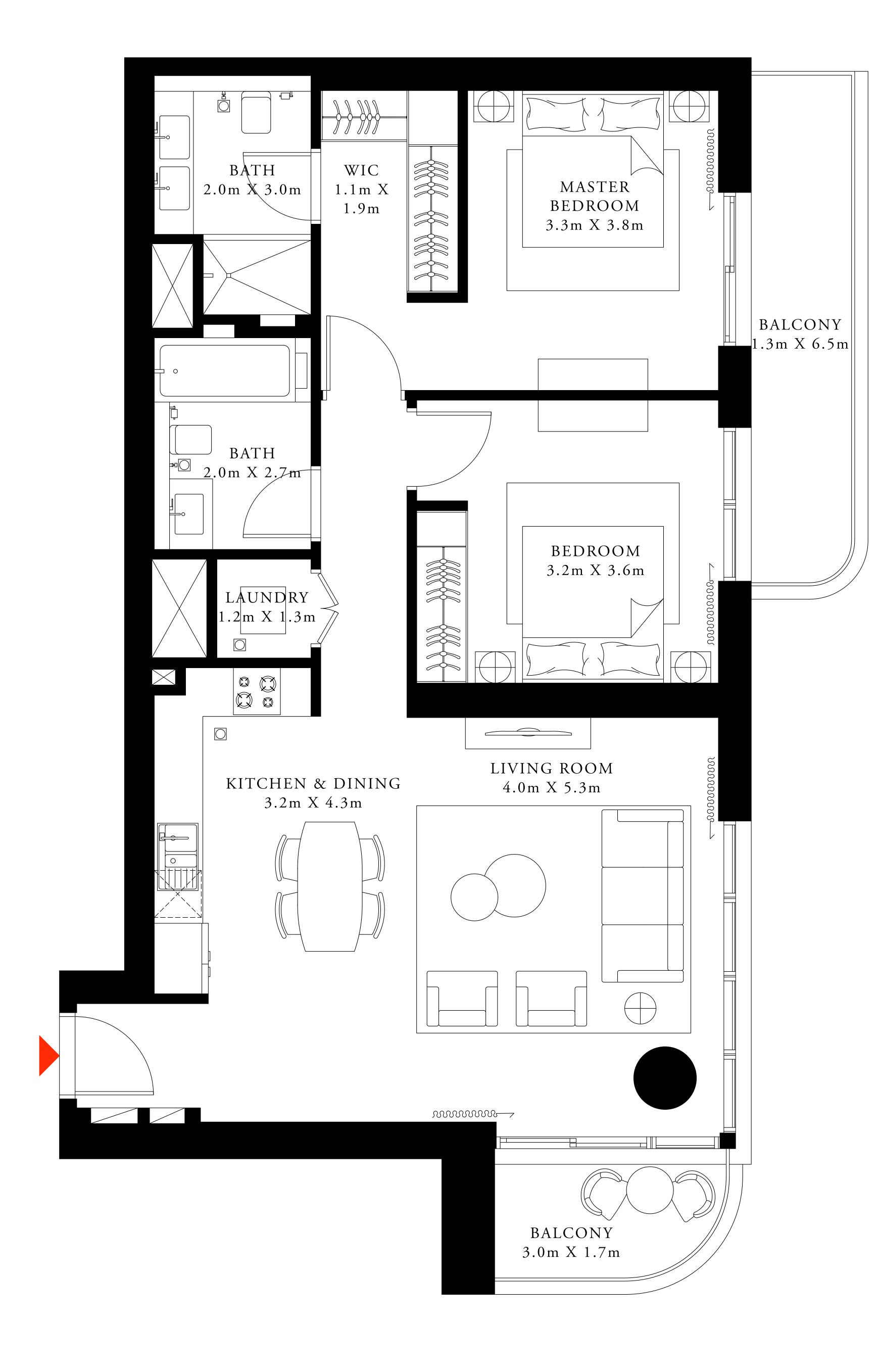
FLOOR PLAN 1. All dimensions are in imperial and metric, and measured from finish to finish excluding construction tolerances. 2. All materials, dimensions, and drawings are approximate only. 3. Information is subject to change without notice, at developer's absolute discretion. 4. Actual area may vary from the stated area. 5. Drawings not to scale. 6. All images used are for illustrative purposes only and do not represent the actual size, features, specifications, fittings, and furnishings. 7. The developer reserves the right to make revisions / alterations, at it's absolute discretion, without any liability whatsoever.

103.02 SQ.M.

15.62 SQ.M.

118.64 SQ.M.









SOUTH BEACH HOLIDAY HOMES

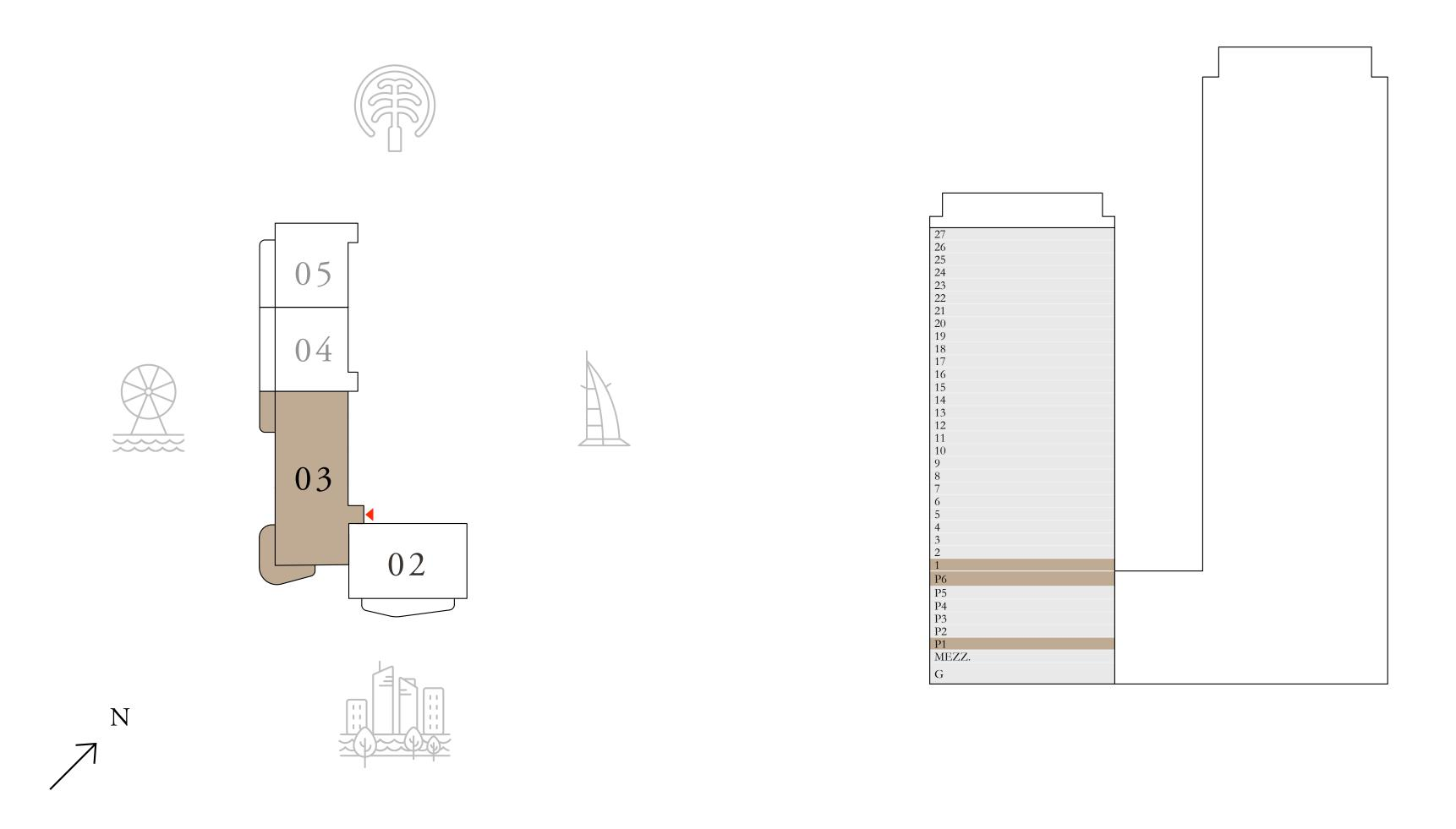
TOWER 1

3 BEDROOM TYPE 1

LEVEL P1,P6 & 01 UNIT 03

| SUITE AREA | 1464.97 SQ.FT. | 1 |
|--------------|----------------|---|
| BALCONY AREA | 235.08 SQ.FT. | |
| TOTAL AREA | 1700.05 SQ.FT. | 1 |

KEY PLAN



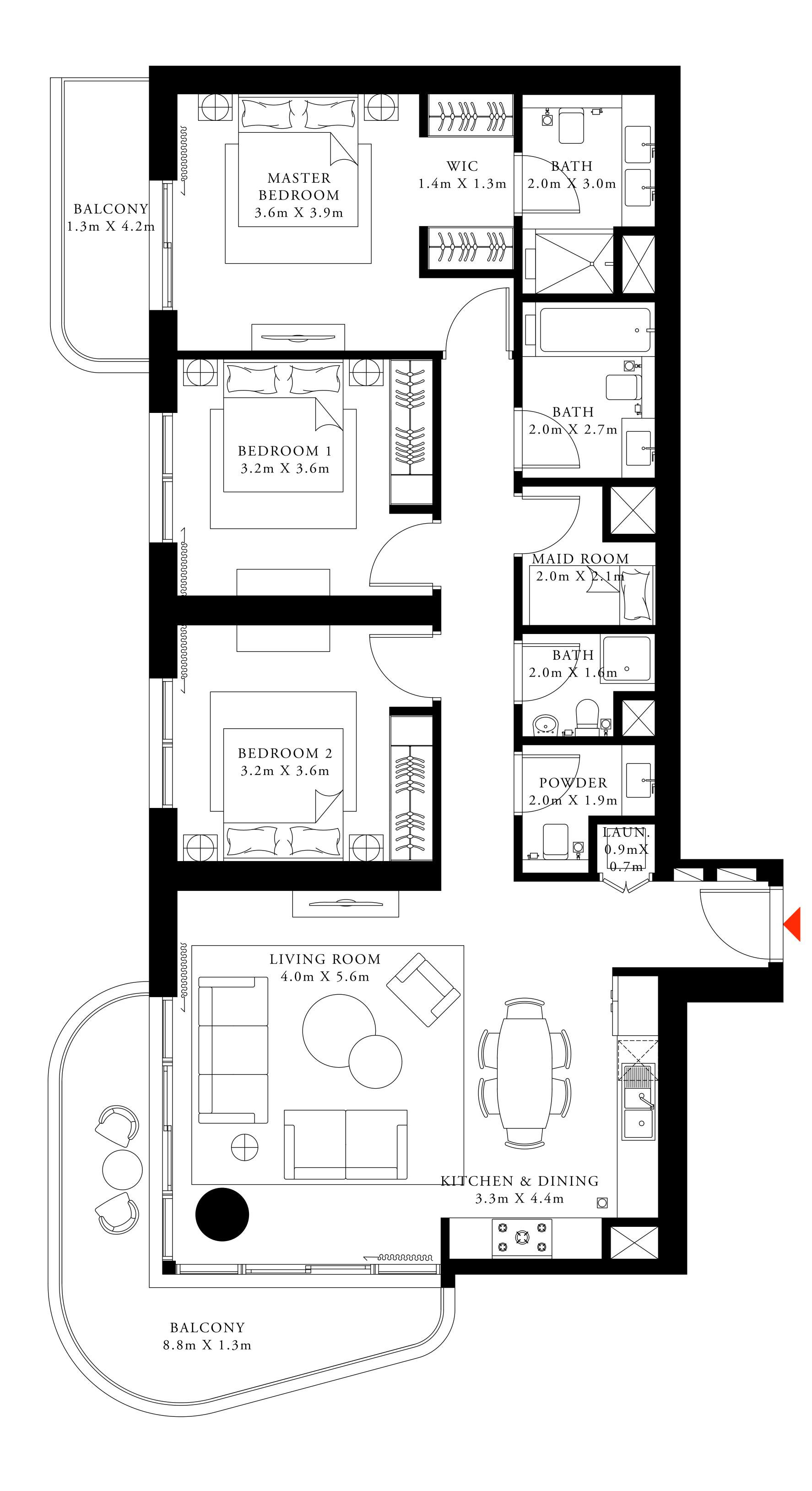
7. The developer reserves the right to make revisions / alterations, at it's absolute discretion, without any liability whatsoever.

136.10 SQ.M.

21.84 SQ.M.

157.94 SQ.M.

KEY SECTION





SOUTH BEACH HOLIDAY HOMES

TOWER 1

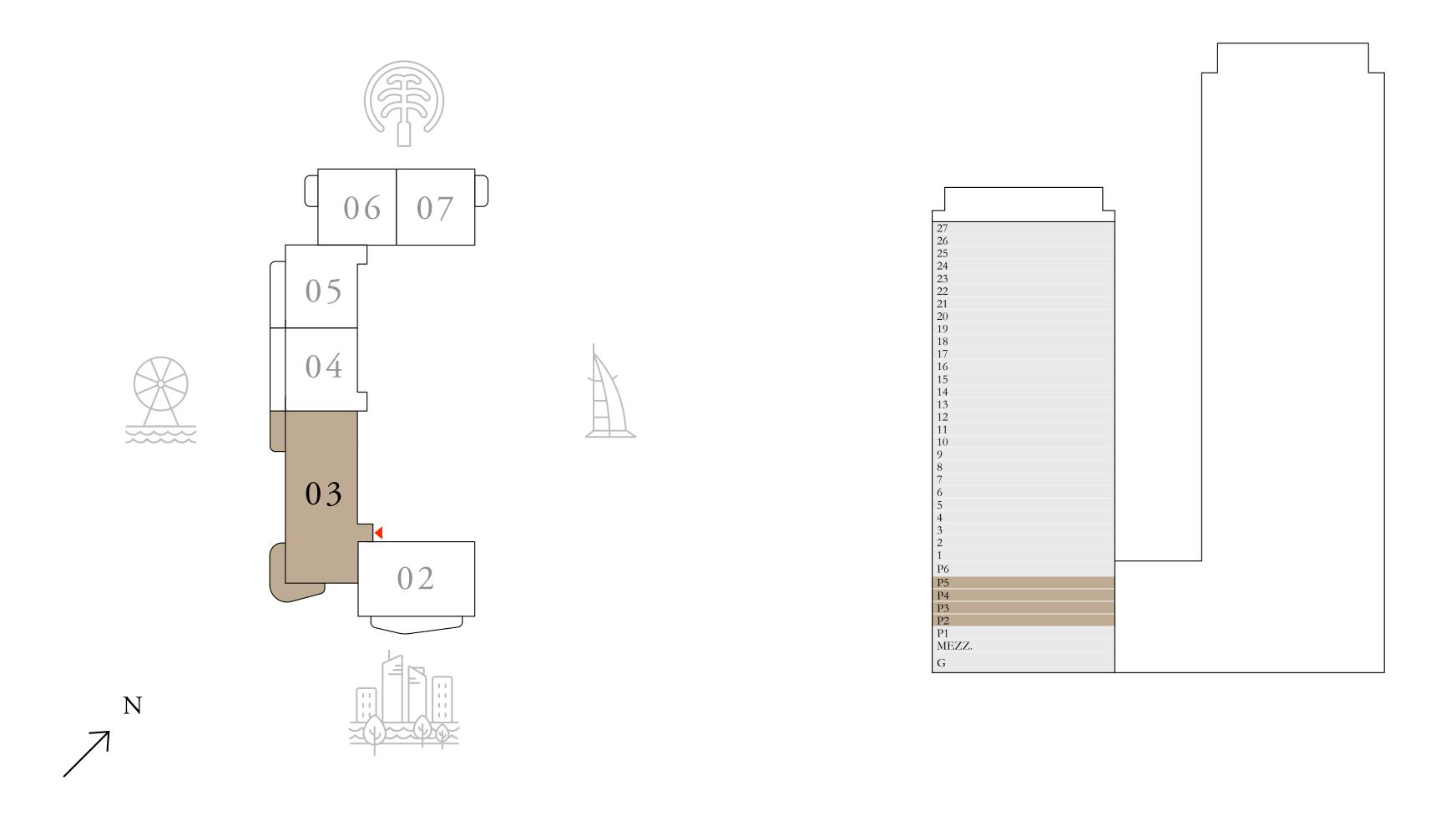
3 BEDROOM TYPE 1

LEVEL P2-P5

UNIT 03

| SUITE AREA | 1464.97 SQ.FT. |] |
|--------------|----------------|---|
| BALCONY AREA | 235.08 SQ.FT. | |
| TOTAL AREA | 1700.05 SQ.FT. |] |

KEY PLAN



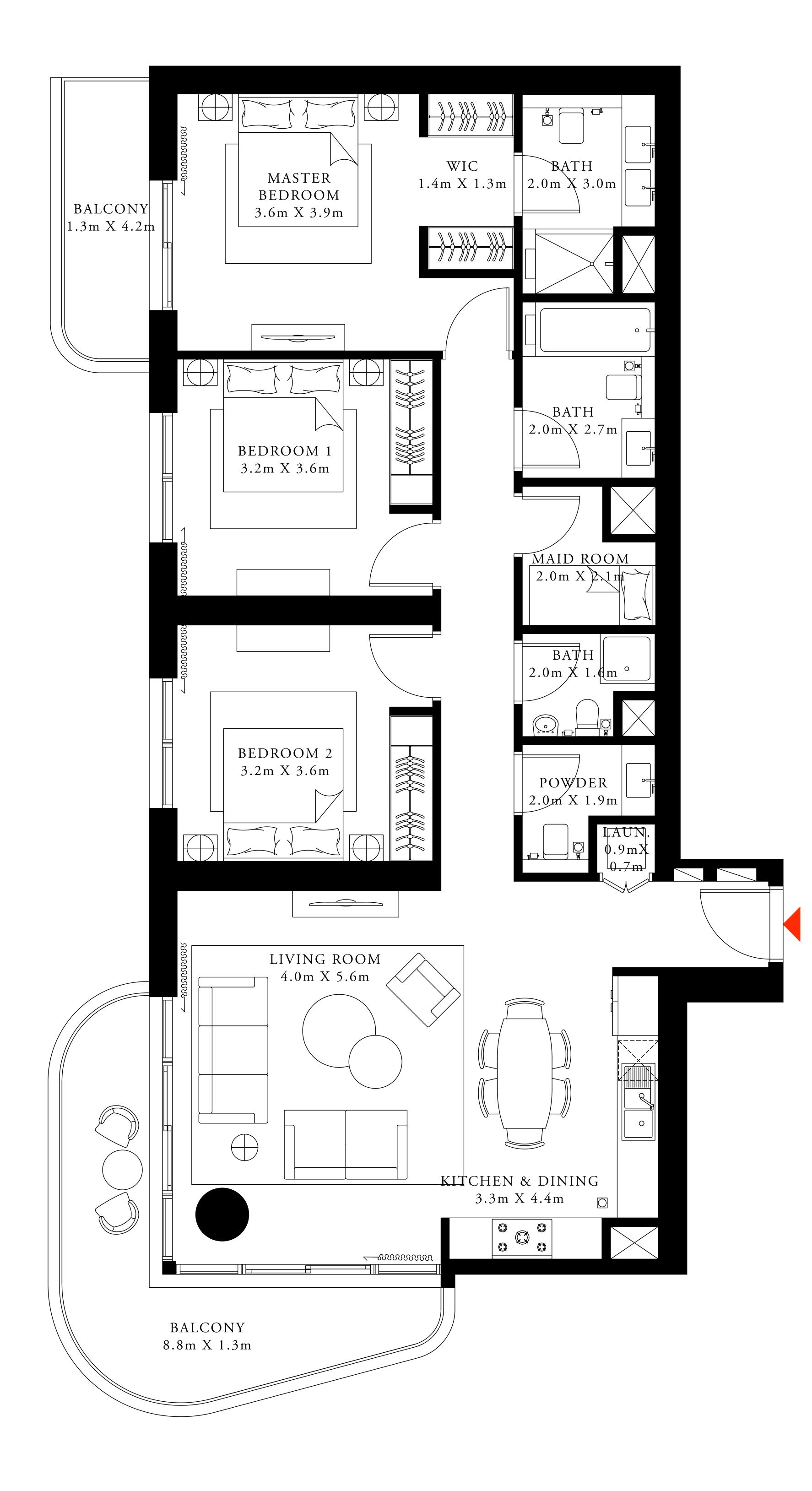
7. The developer reserves the right to make revisions / alterations, at it's absolute discretion, without any liability whatsoever.

136.10 SQ.M.

21.84 SQ.M.

157.94 SQ.M.

KEY SECTION





SOUTH BEACH HOLIDAY HOMES

TOWER 1

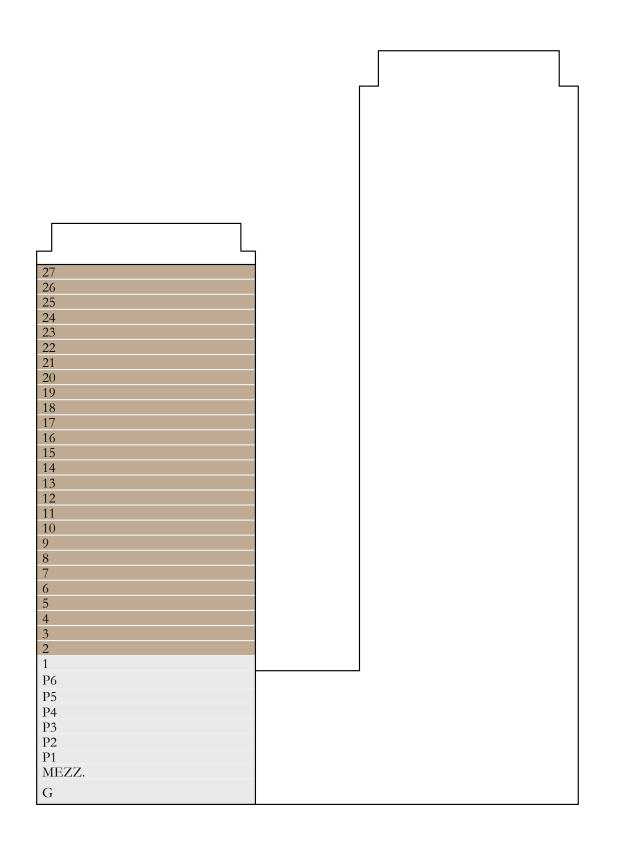
3 BEDROOM TYPE 1

LEVEL 02-27

UNIT 03

| SUITE AREA | 1464.75 SQ.FT. | 1 |
|--------------|----------------|---|
| BALCONY AREA | 235.08 SQ.FT. | |
| TOTAL AREA | 1699.83 SQ.FT. | 1 |

KEY PLAN



7. The developer reserves the right to make revisions / alterations, at it's absolute discretion, without any liability whatsoever.

136.08 SQ.M.

21.84 SQ.M.

157.92 SQ.M.

KEY SECTION

