

The more you live, the more you imagine...


Where endless views of blue will take you. Where casual walks down the shore will lead. What embracing a true seaside lifestyle will bring.

So smile, breathe it all in, and enjoy.

Because there's so much more to life when you...

LIVE ON THE HORIZON

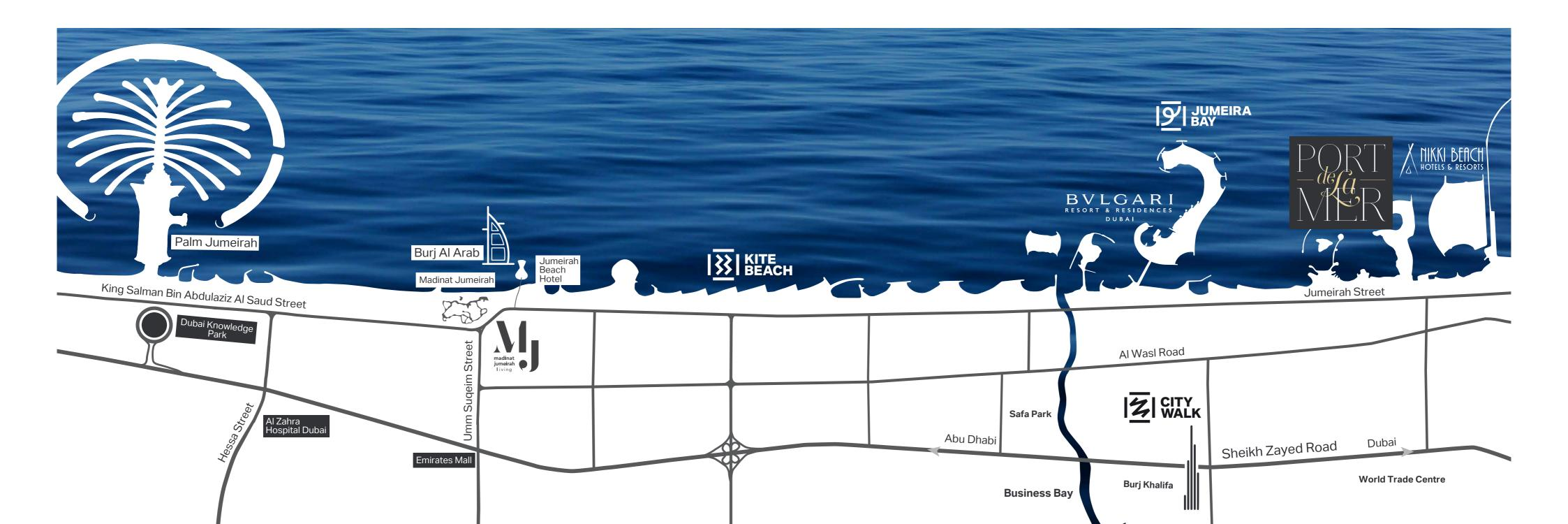
Settling down in Port de La Mer will change more than just where you live. It will change how you live. The glimmering sea, pristine beach, a buzzing marina within a picturesque community are more than enough to inspire you to get up every morning and ask yourself—what lies on the horizon today?





MERAAS

Our sophisticated design aims to connect diverse personalities who have a vast variety of preferences, at some of Dubai's most sought-after addresses. From luxurious waterfront properties to contemporary family-friendly communities, our residences at iconic locations such as City Walk, Bluewaters, Jumeira Bay, Pearl Jumeirah, and La Mer stimulate a creative and cutting-edge culture. Meraas' continuing investment in innovation is ensuring a better, more prosperous future for generations to come.



LA MER

Set within the prestigious Jumeirah 1 district, La Mer is an inspirational beachfront destination. With fresh contemporary design, it boasts premium dining, shopping, entertainment, leisure and hospitality experiences along 2.5 kilometres of pristine beaches.

The residential communities here benefit from excellent connectivity to the city's most popular attractions, and easy accessibility to Dubai's international airports.



CONNECTIVITY

Port de La Mer is easily accessible from all major road links. Located within La Mer and only minutes away from City Walk, this seaside destination has everything one could desire within close vicinity. Dubai International Airport is only a short drive away, and for those who enjoy the glitz and glamour of the city, shopping, leisure and dining experiences are also at your doorstep.



5 minutes to La Mer



10 minutes to Downtown Dubai



10 minutes to City Walk



15 minutes to Dubai International Airport



45 minutes to Al Maktoum International Airport



PORT DE LA MER

Inspired by the charm of the Mediterranean, Port de La Mer offers panoramic views of the open water and Dubai skyline. The residences blend vintage architecture and contemporary interior design while being surrounded by coastal waters, offering a vibrant yet laid-back seaside life.



AMENITIES

Port de La Mer boasts premium amenities in stunning settings. Its bridges connect the different spaces together, from bustling piazzas to its inviting open spaces, all of which surround its central podium. Restaurants, hotels and retail outlets along the waterfront further infuse energy and vitality into life at Port de La Mer. Visitors and residents here can indulge in:



190+ Berth Marina and Yacht Club



5-Star Hospitality Experiences



Magnificent Swimming Pools



Seaside and Marina Promenades



Private Landscaped Terraces



Cafés and Restaurants




Beach Access



Private Facilities and Amenities






LE CIEL

Le Ciel will be the final addition to the picturesque island retreat of Port de La Mer.

Located on the edge of the island, Le Ciel will offer the best views of the open sea and Dubai skyline compared to any other location in the destination. Choose from an exclusive selection of 1, 2, 3 and 4-bedroom apartments.



CHARMING WALKWAYS CONNECTING THE COMMUNITY



PREMIUM AMENITIES IN STUNNING SETTINGS BY THE SEA

UNIQUE MARINA PROMENADE AND EASY-GOING LIFESTYLE



MEDITERRANEAN-INSPIRED ARCHITECTURE

A ONE-OF-A-KIND ISLAND RETREAT WITHIN THE CITY






WATERFRONT DINING EXPERIENCES AT YOUR DOORSTEP




MAJESTIC FINISHES WITH ATTENTION TO DETAIL



ACTIVE LIFESTYLE IN A SPECTACULAR SEASIDE SETTING






MASTER PLAN

LEGEND

- C LA CÔTE
- R LA RIVE
- LE PONT
- V LA VOILE
- S LA SIRÈNE
- C LE CIEL
- HOTELS
- ▲ LA MER & PDLM ENTRIES
- 1 BEACH
- 2 MARINA
- 3 SUR LA MER
- 2
- 4 LAGUNA WATER PARK

- 5 LA MER BEACH
- 6 RESTAURANTS & RETAIL
- 7 DUBAI MARINE RESORT
- 8 PALM STRIP MALL
- 9 JUMEIRAH MOSQUE
- **10** JUMEIRAH CENTRE
- 11 THE VILLAGE MALL
- 12 JUMEIRAH PLAZA
- 13 CENTURY PLAZA
- 14 JUMEIRAH BEACH CENTER
- 15 BEACH ACCESS



FLOOR PLANS

BUILDING 1



PORT DE LA MER Le Ciel

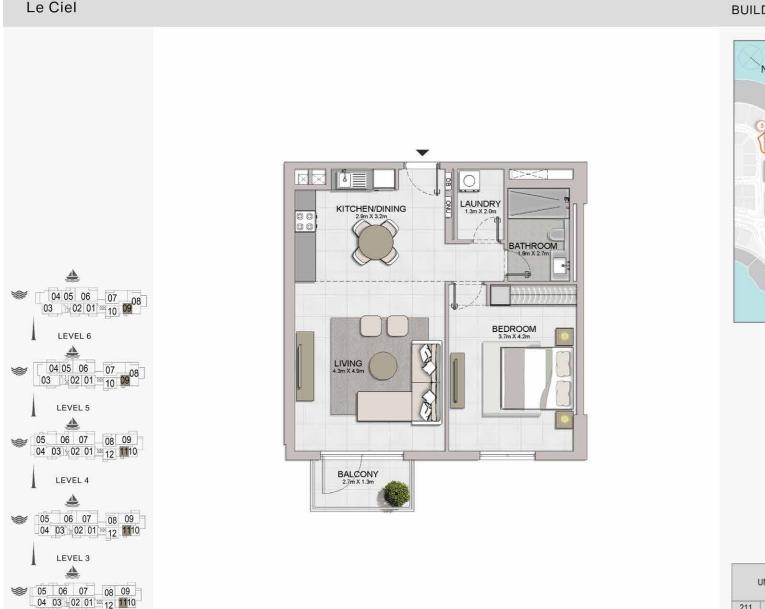
LEVEL



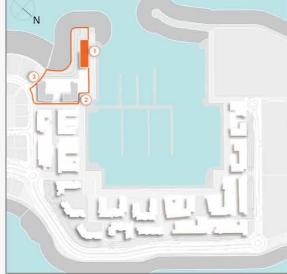
1 BEDROOM

APARTMENT TYPE 1

LEVEL 2



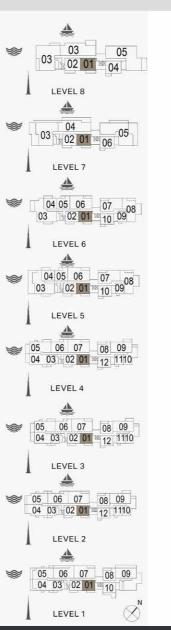
1 BEDROOM		APARTMEN	T TYPE 2
BUILDING 1	-	LEVEL	2,3,4,5,6



UNIT NO.			SUITE AREA		BALCONY AREA		TOTAL AREA	
			SQM	SQFT	SQM	SQFT	SQM	SQFT
211	311	411	68.84	84 740.99	4.27	45.96	73.11	786.95
509	609		00.04		4.27			

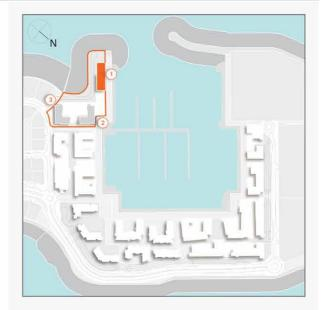
Disclaimer: Plans, details and unit orientation included are indicative only and are subject to change by the developer/seller at its sole discretion without notice and/or liability. All images, including features, finishes, furnishings, view and scale are illustrative only. Final areas, orientation, dimensions, layout and materials may differ from those stated.

PORT DE LA MER Le Ciel

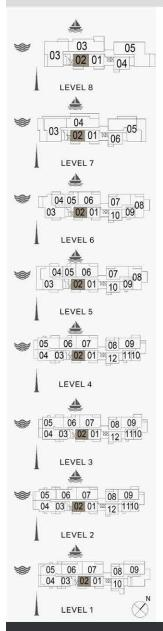




2 BEDROOM APARTMENT TYPE 1 BUILDING 1 - LEVEL 1,2,3,4,5,6,7,8



L.	UNIT NO.			JITE REA		CONY REA		REA
			SQM	SQFT	SQM	SQFT	SQM	SQFT
101	201	301		37 1123.43	13.97	150.37	118.34	1273.80
401	501	601	104.37					
701								
	801		104.35	1123.21	13.97	150.37	118.32	1273.59

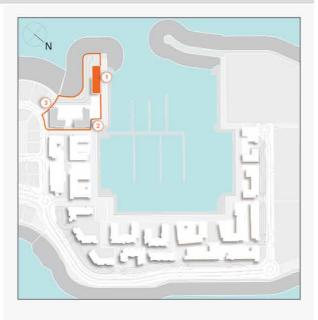




j.	UNIT NO.			JITE REA		CONY REA	TOTAL AREA	
			SQM	SQFT	SQM	SQFT	SQM	SQFT
102	202	302		104.05 1119.98	13.97	150.37	118.02	1270.36
402	502	602	104.05					
702 802						MACS'S.		
		104.00	1119.45	13.97	150.37	117.97	1269.82	

2 BEDROOM APARTMENT TYPE 2 BUILDING 1 -

LEVEL 1,2,3,4,5,6,7,8



Disclaimer: Plans, details and unit orientation included are indicative only and are subject to change by the developer/seller at its sole discretion without notice and/or liability. All images, including features, finishes, furnishings, view and scale are illustrative only. Final areas, orientation, dimensions, layout and materials may differ from those stated.

PORT DE LA MER Le Ciel

06 07

LEVEL 4

4

LEVEL 3

 05
 06
 07
 08
 09

 04
 03
 02
 01
 12
 1110

LEVEL 2

LEVEL 1

05 06 07 08 09 04 03 102 01 10

04 03 02 01 12 1110

05 06 07 08 09

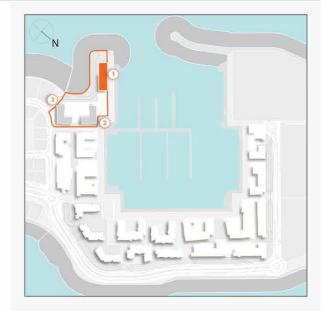
04 03 02 01 12 1110

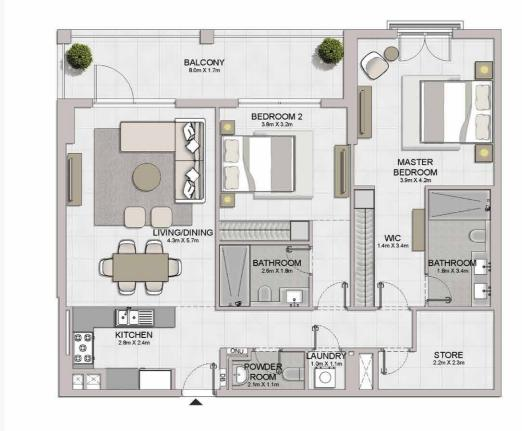
-


*

1

08 0







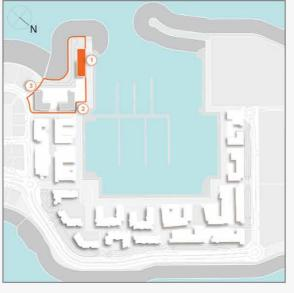




UNIT NO.			JITE REA	10000	CONY REA	1.07	DTAL REA	
			SQM	SQFT	SQM	SQFT	SQM	SQFT
212	312	412		45 1124.29	1	3 78.90		
510	610	706	104.45		7.33		111.78	1203.19
804		1				_		

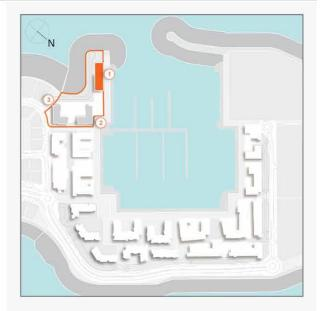
2 BEDROOM APARTMENT TYPE 4 BUILDING 1 -

LEVEL 2,3,4,5,6,7,8



Disclaimer: Plans, details and unit orientation included are indicative only and are subject to change by the developer/seller at its sole discretion without notice and/or liability. All images, including features, finishes, furnishings, view and scale are illustrative only. Final areas, orientation, dimensions, layout and materials may differ from those stated.

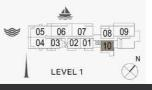
PORT DE LA MER Le Ciel



LIVING/DINING +3mX57m	WIC 22m X 1.1m MASTER BEDROOM 4.0m X 4.3m
TERRACE 9.2m x 1.5m	

POWDER

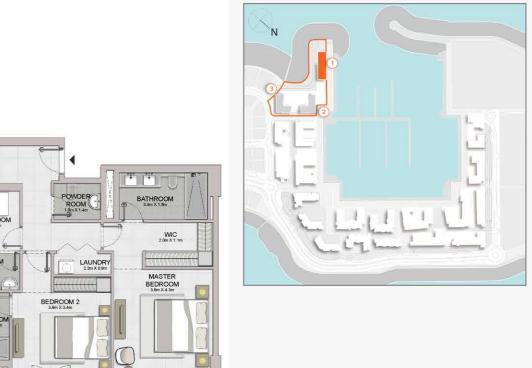
UNIT NO.		JITE REA	BALCONY AREA		TOTAL AREA	
	SQM	SQFT	SQM	SQFT	SQM	SQFT
110	104.45	1124.29	31.59	340.03	136.04	1464.32



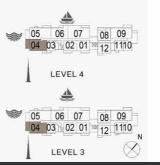


Disclaimer: Plans, details and unit orientation included are indicative only and are subject to change by the developer/seller at its sole discretion without notice and/or liability. All images, including features, finishes, furnishings, view and scale are illustrative only. Final areas, orientation, dimensions, layout and materials may differ from those stated.

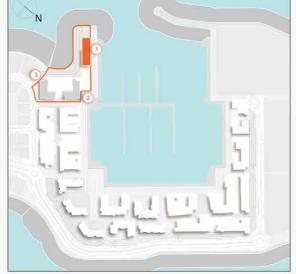
PORT DE LA MER Le Ciel



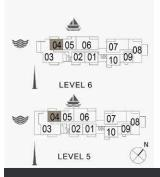




UNIT NO.			SUITE		BALCONY AREA		TOTAL AREA	
		SQM	SQFT	SQM	SQFT	SQM	SQFT	
304	404	149.65	1610.82	35.34	380.40	184.99	1991.22	







UNIT NO.		SUITE AREA		000000	CONY REA	TOTAL AREA	
		SQM	SQFT	SQM	SQFT	SQM	SQFT
504	604	104.32	1122.89	15.59	167.81	119.91	1290.70

Disclaimer: Plans, details and unit orientation included are indicative only and are subject to change by the developer/seller at its sole discretion without notice and/or liability. All images, including features, finishes, furnishings, view and scale are illustrative only. Final areas, orientation, dimensions, layout and materials may differ from those stated.



1

04 05 06 07 0 03 12 02 01 10 09

LEVEL 6

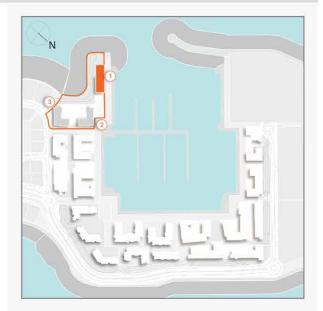
04 05 06 07 03 02 01 ™ 10

LEVEL 5

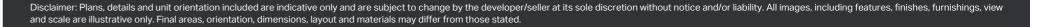
PORT DE LA MER Le Ciel

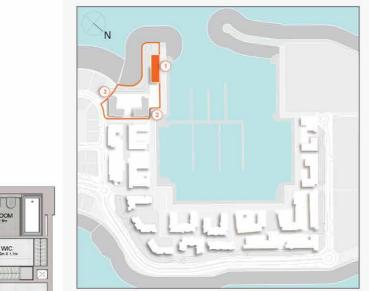


2 BEDROOM APARTMENT TYPE 8 **BUILDING 1** LEVEL 5,6 -



1	UNIT NO.		JITE REA	BALCONY AREA		TOTAL AREA	
		SQM	SQFT	SQM	SQFT	SQM	SQFT
505	605	113.37	1220.30	7.65	82.34	121.02	1302.65







UNIT NO.		JITE REA	2002	.CONY REA	1005	TAL REA
	SQM	SQFT	SQM	SQFT	SQM	SQFT
204	179.84	1935.78	27.58	296.87	207.42	2232.65

08 0 03 02 01 12 1110 LEVEL 2

> Disclaimer: Plans, details and unit orientation included are indicative only and are subject to change by the developer/seller at its sole discretion without notice and/or liability. All images, including features, finishes, furnishings, view and scale are illustrative only. Final areas, orientation, dimensions, layout and materials may differ from those stated.

PORT DE LA MER Le Ciel

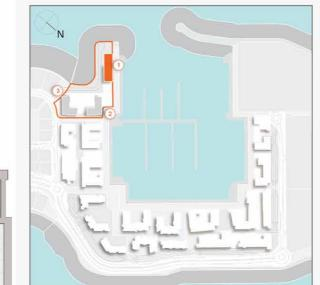
3 BEDROOM APARTMENT TYPE 1A **BUILDING 1** LEVEL 1 -



UNIT NO.		JITE REA	100000	.CONY REA	(635)	DTAL REA	
	SQM	SQFT	SQM	SQFT	SQM	SQFT	
104	179.84	1935.78	39.34	423.45	219.18	2359.23	



~





UNIT NO.	SUITE		BALCONY AREA		TOTAL AREA	
	SQM	SQFT	SQM	SQFT	SQM	SQFT
205	180.74	1945.47	28.38	305.48	209.12	2250.95

05 06 07 08 09 04 03 02 01 12 1110 LEVEL 2

> Disclaimer: Plans, details and unit orientation included are indicative only and are subject to change by the developer/seller at its sole discretion without notice and/or liability. All images, including features, finishes, furnishings, view and scale are illustrative only. Final areas, orientation, dimensions, layout and materials may differ from those stated.

PORT DE LA MER Le Ciel

3 BEDROOM APARTMENT TYPE 2A **BUILDING 1** LEVEL 1 -

SUITE

AREA

UNIT NO.

105

BALCONY

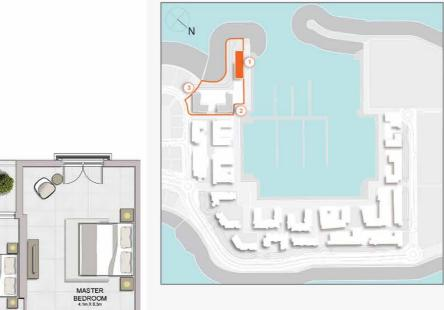
AREA

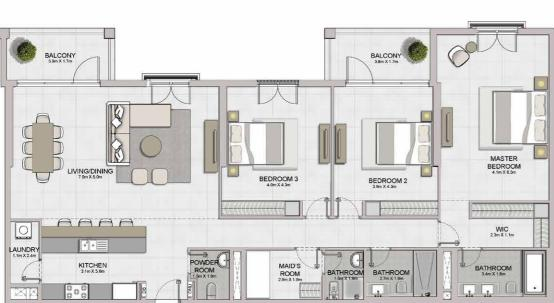
SQM SQFT SQM SQFT SQM SQFT

180.74 1945.47 40.05 431.09 220.79 2376.56



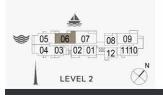






.

UNIT NO.	SUITE AREA		BALCONY AREA		TOTAL AREA	
	SQM	SQFT	SQM	SQFT	SQM	SQFT
206	181.59	1954.62	15.45	166.30	197.04	2120.92



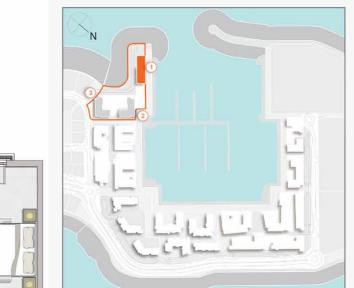
Disclaimer: Plans, details and unit orientation included are indicative only and are subject to change by the developer/seller at its sole discretion without notice and/or liability. All images, including features, finishes, furnishings, view and scale are illustrative only. Final areas, orientation, dimensions, layout and materials may differ from those stated.

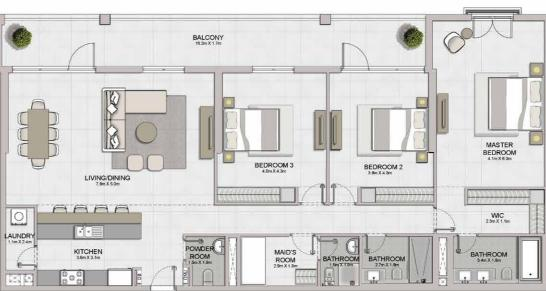


1

PORT DE LA MER Le Ciel

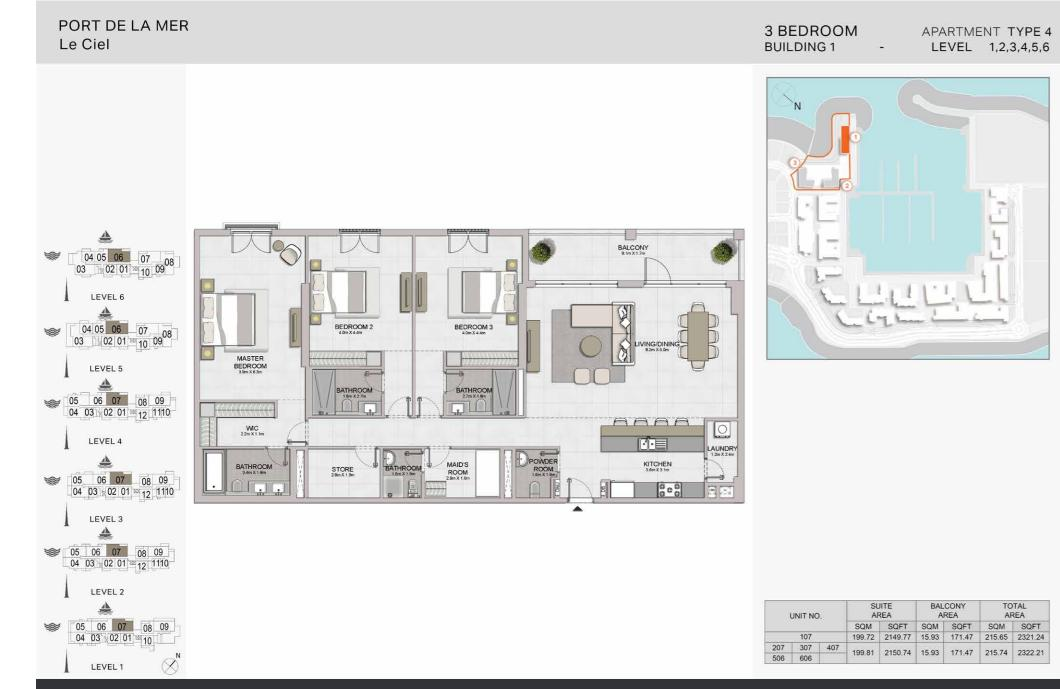
3 BEDROOM APARTMENT TYPE 3A **BUILDING 1** LEVEL 1 -





UNIT NO.	SUITE AREA		BALCONY AREA		TOTAL AREA	
	SQM	SQFT	SQM	SQFT	SQM	SQFT
106	181.59	1954.62	31.71	341.32	213.30	2295.94





Disclaimer: Plans, details and unit orientation included are indicative only and are subject to change by the developer/seller at its sole discretion without notice and/or liability. All images, including features, finishes, furnishings, view and scale are illustrative only. Final areas, orientation, dimensions, layout and materials may differ from those stated.

S 05

05 06 07 08 09 04 03 02 01 212 1110

LEVEL 4

 05
 06
 07
 08
 09

 04
 03<∞02</td>
 01
 ∞12
 1110

LEVEL 3

4

ST 05 06 07 08 09

LEVEL 2

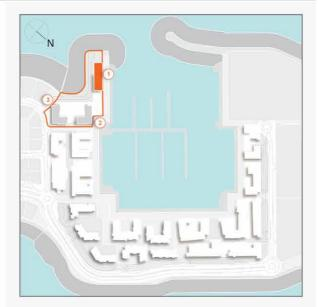
04 03 02 01 12 1110

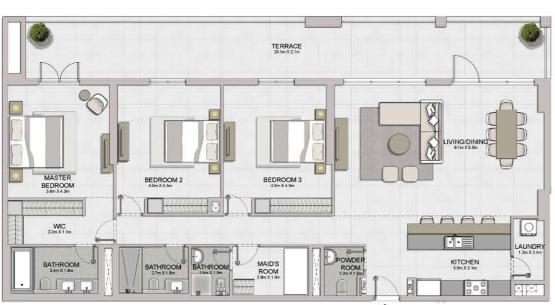
PORT DE LA MER Le Ciel

3 BEDROOM APARTMENT TYPE 5 **BUILDING 1** LEVEL 2,3,4 -



UNIT NO.		AREA		AREA		AF	REA		
			SQM	SQFT	SQM	SQFT	SQM	SQFT	l
209	309	409	173.39	1866.35	18.83	202.68	192.22	2069.04	l





UNIT NO.	SUITE AREA		BALCONY AREA		TOTAL AREA	
	SQM	SQFT	SQM	SQFT	SQM	SQFT
109	173.38	1866.25	47.02	506.12	220.40	2372.37



Disclaimer: Plans, details and unit orientation included are indicative only and are subject to change by the developer/seller at its sole discretion without notice and/or liability. All images, including features, finishes, furnishings, view and scale are illustrative only. Final areas, orientation, dimensions, layout and materials may differ from those stated.

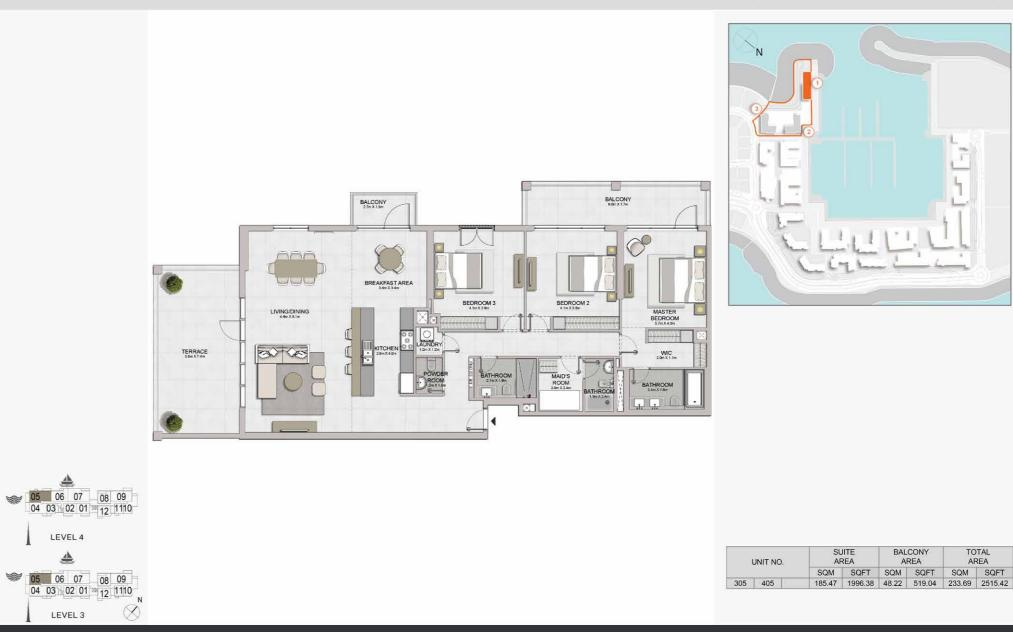
1

LEVEL 4

LEVEL 3

PORT DE LA MER Le Ciel

3 BEDROOM APARTMENT TYPE 6 **BUILDING 1** LEVEL 3,4 - . .





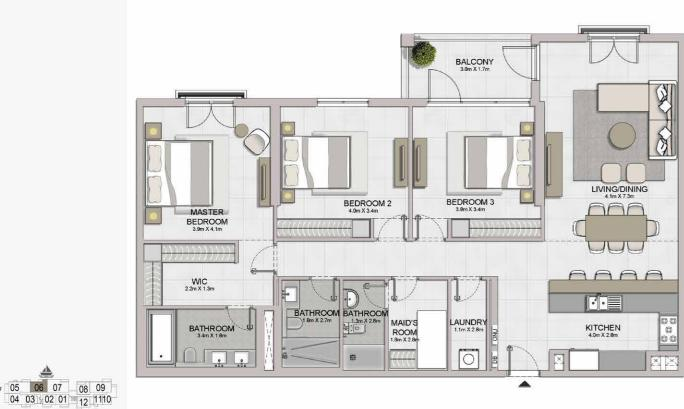
LEVEL 4

LEVEL 3

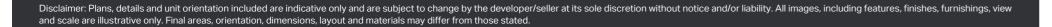
-

05 06 07 08 09 04 03 x 02 01 12 1110









PORT DE LA MER Le Ciel

BALCONY 8.0m X 1.7m

R

STORE 3.0m X 1.8m

POWDER ROOM

LIVING/DINING 8.1m X 5.0m

LAUNDRY 1.2m X 2.4m

-

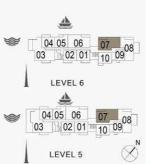
MM

AAAA

KITCHEN 3.6m X 3.1m

000





UNIT NO.		57.57	SUITE AREA		BALCONY AREA		TOTAL AREA	
		SQM	SQFT	SQM	SQFT	SQM	SQFT	
507	607	183.13	1971.19	15.93	171.47	199.06	2142.66	

Disclaimer: Plans, details and unit orientation included are indicative only and are subject to change by the developer/seller at its sole discretion without notice and/or liability. All images, including features, finishes, furnishings, view and scale are illustrative only. Final areas, orientation, dimensions, layout and materials may differ from those stated.



BUILDING 1



Disclaimer: Plans, details and unit orientation included are indicative only and are subject to change by the developer/seller at its sole discretion without notice and/or liability. All images, including features, finishes, furnishings, view and scale are illustrative only. Final areas, orientation, dimensions, layout and materials may differ from those stated.

PORT DE LA MER Le Ciel



WIC 23m X 12m

BEDROOM 4



UNIT NO.	SUITE AREA		BALCONY AREA		TOTAL AREA	
	SQM	SQFT	SQM	SQFT	SQM	SQFT
503	247.01	2658.79	114.41	1231.50	361.42	3890.29

Disclaimer: Plans, details and unit orientation included are indicative only and are subject to change by the developer/seller at its sole discretion without notice and/or liability. All images, including features, finishes, furnishings, view and scale are illustrative only. Final areas, orientation, dimensions, layout and materials may differ from those stated.

BALCONY B0mX 15m

BEDROOM 3 4.1m X 4.2m

-

BEDROOM

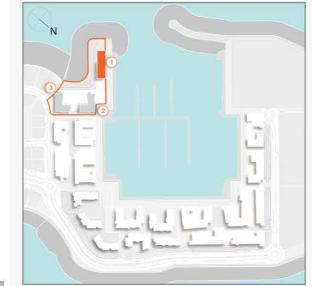
WIC MARX 12m

MASTER BEDROOM

5

TERRACE

TERRACE





UNIT NO.	SUITE AREA		BALCONY AREA		TOTAL AREA	
	SQM	SQFT	SQM	SQFT	SQM	SQFT
603	247.01	2658.79	48.72	524.42	295.73	3183.21

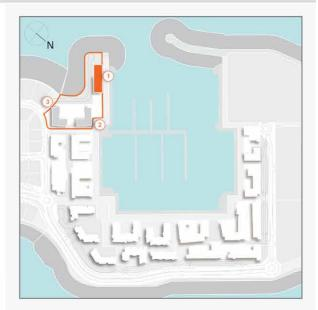
04 05 06 07 02 01 10 09 LEVEL 6

Disclaimer: Plans, details and unit orientation included are indicative only and are subject to change by the developer/seller at its sole discretion without notice and/or liability. All images, including features, finishes, furnishings, view and scale are illustrative only. Final areas, orientation, dimensions, layout and materials may differ from those stated.



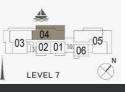
PORT DE LA MER Le Ciel

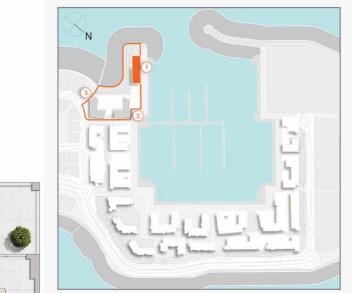
4 BEDROOM APARTMENT TYPE 3 **BUILDING 1** LEVEL 7 -





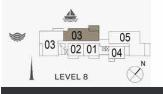
UNIT NO.	SUITE AREA		BALCONY AREA		TOTAL AREA	
	SQM	SQFT	SQM	SQFT	SQM	SQFT
704	221.89	2388.40	71.01	764.35	292.90	3152.75







UNIT NO.	SUITE AREA		BALCONY AREA		TOTAL AREA	
	SQM	SQFT	SQM	SQFT	SQM	SQFT
803	221.89	2388.40	31.10	334.76	252.99	2723.16



Disclaimer: Plans, details and unit orientation included are indicative only and are subject to change by the developer/seller at its sole discretion without notice and/or liability. All images, including features, finishes, furnishings, view and scale are illustrative only. Final areas, orientation, dimensions, layout and materials may differ from those stated.



PORT DE LA MER Le Ciel





UNIT NO.	SUITE		BALCONY AREA		TOTAL AREA	
	SQM	SQFT	SQM	SQFT	SQM	SQFT
703	532.38	5730.49	232.62	2503.90	765.00	8234.39

1



Disclaimer: Plans, details and unit orientation included are indicative only and are subject to change by the developer/seller at its sole discretion without notice and/or liability. All images, including features, finishes, furnishings, view and scale are illustrative only. Final areas, orientation, dimensions, layout and materials may differ from those stated.

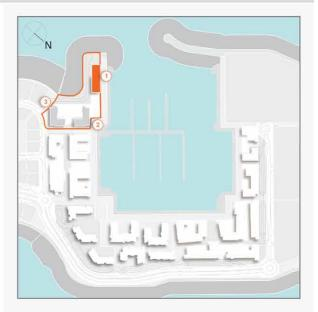


1

PORT DE LA MER Le Ciel

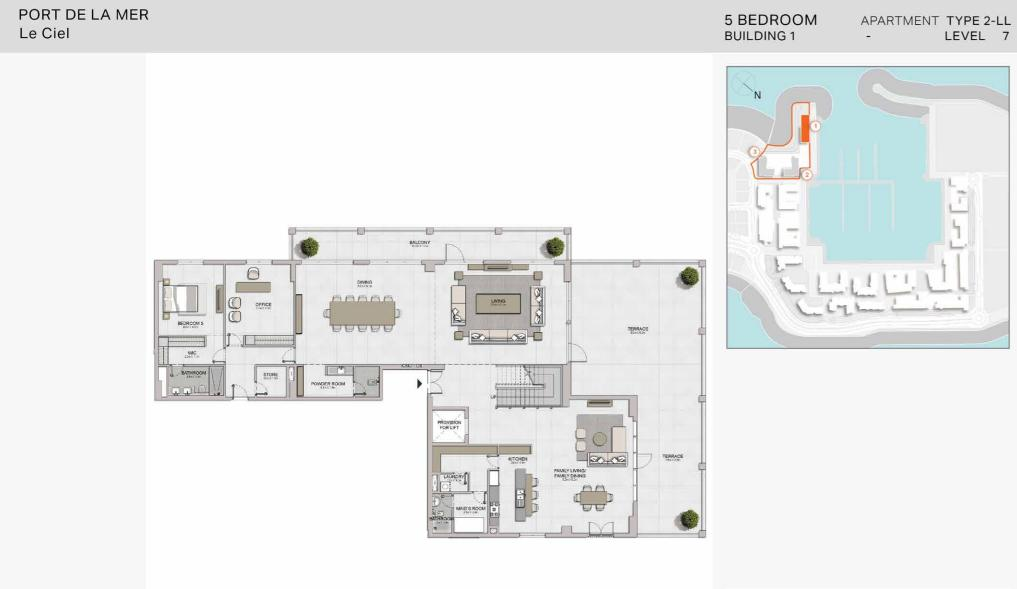


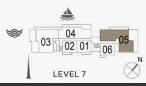
5 BEDROOM APARTMENT TYPE 1-RF **BUILDING 1** LEVEL RF -



UNIT NO.	SUITE AREA		BALCONY AREA		TOTAL AREA	
	SQM	SQFT	SQM	SQFT	SQM	SQFT
703	532.38	5730.49	232.62	2503.90	765.00	8234.39

03 ROOF LEVEL



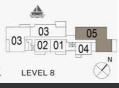


UNIT NO.		JITE REA	10000	.CONY REA	TOTAL AREA		
	SQM	SQFT	SQM	SQFT	SQM	SQFT	
705	654.72	7047.35	397.25	4275.96	1051.97	11323.31	

Disclaimer: Plans, details and unit orientation included are indicative only and are subject to change by the developer/seller at its sole discretion without notice and/or liability. All images, including features, finishes, furnishings, view and scale are illustrative only. Final areas, orientation, dimensions, layout and materials may differ from those stated.

PORT DE LA MER Le Ciel





1

UNIT NO.		JITE REA		.CONY REA	TOTAL AREA	
	SQM	SQFT	SQM	SQFT	SQM	SQFT
705	654.72	7047.35	397.25	4275.96	1051.97	11323.3

BUILDING 1 LEVEL RF

APARTMENT TYPE 2-RF

5 BEDROOM



UNIT NO.		JITE REA	2000	.CONY REA	TOTAL AREA		
	SQM	SQFT	SQM	SQFT	SQM	SQFT	
705	654.72	7047.35	397.25	4275.96	1051.97	11323.31	

ROOF

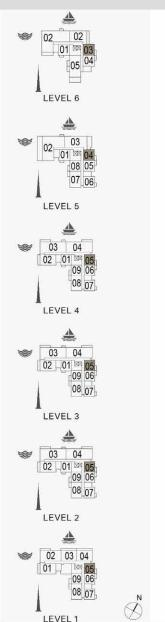
Disclaimer: Plans, details and unit orientation included are indicative only and are subject to change by the developer/seller at its sole discretion without notice and/or liability. All images, including features, finishes, furnishings, view and scale are illustrative only. Final areas, orientation, dimensions, layout and materials may differ from those stated.



FLOOR PLANS

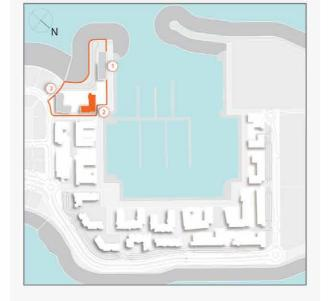
BUILDING 2







I BEDROOM		APARTM	ENT TYPE 1
BUILDING 2	-	LEVEL	1, 2, 3, 4, 5, 6



UNIT NO.				AREA		AREA AREA		TOTAL AREA		
			SQM	SQFT	SQM	SQFT	SQM	SQFT		
105	205	305		743.03	5.41	58.23	74.44	004.07		
405		69.03	743.03	0.41	30.23	74.44	801.27			
504		69.20	744.86	5.41	58.23	74.61	803.10			
603		69.15	744.32	5.41	58.23	74.56	802.56			

Disclaimer: Plans, details and unit orientation included are indicative only and are subject to change by the developer/seller at its sole discretion without notice and/or liability. All images, including features, finishes, furnishings, view and scale are illustrative only. Final areas, orientation, dimensions, layout and materials may differ from those stated.

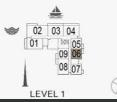
PORT DE LA MER Le Ciel





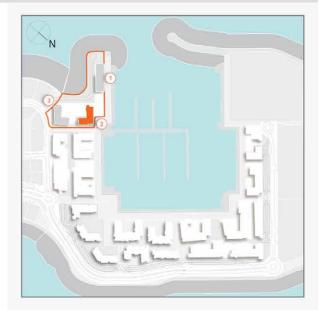








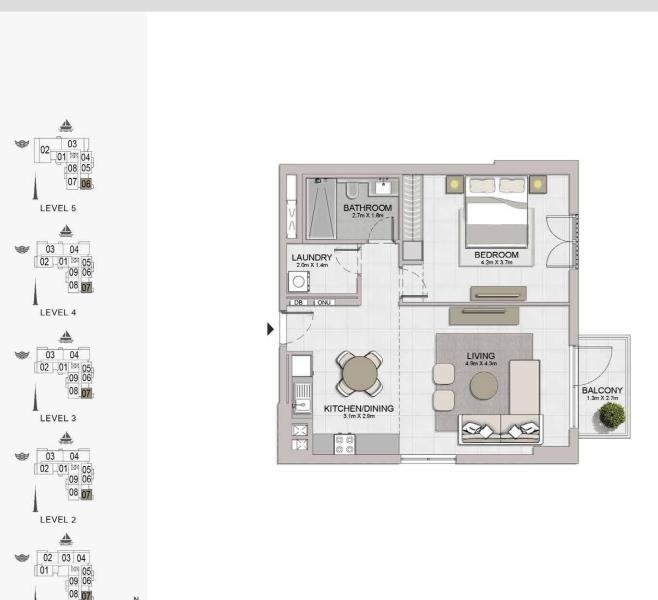
BEDROOM		APARTM	ENT TYPE 2
BUILDING 2	÷	LEVEL	1, 2, 3, 4, 5, 6



UNIT NO.			JITE REA		CONY REA		DTAL REA
		SQM	SQFT	SQM	SQFT	SQM	SQFT
	106	69.04	743.14	5.41	58.23	74.45	801.37
	206	69.05	743.25	5.41	58.23	74.46	801.48
306	406	69.03	743.03	5.41	58.23	74.44	801.27
505	604	69.02	742.93	5.41	58.23	74.43	801.16



LEVEL 1



BEDROOM		APARTM	ENT TYPE 3
UILDING 2	-	LEVEL	1, 2, 3, 4, 5



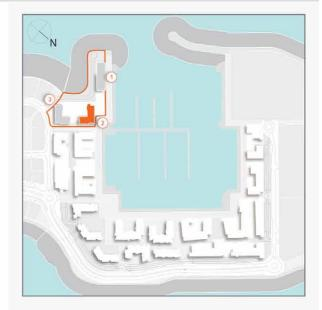
UNIT NO.			1.	SUITE AREA		CONY REA		NTAL REA
			SQM	SQFT	SQM	SQFT	SQM	SQFT
107	207	307	68.84	740.99	4 27	45 96	73.11	786.95
407	506	1	00.04	740.99	4.21	40.90	7.5.11	/00.90

Disclaimer: Plans, details and unit orientation included are indicative only and are subject to change by the developer/seller at its sole discretion without notice and/or liability. All images, including features, finishes, furnishings, view and scale are illustrative only. Final areas, orientation, dimensions, layout and materials may differ from those stated.

PORT DE LA MER Le Ciel



BEDROOM		APARTM	ENT TYPE 4	
BUILDING 2	÷	LEVEL	1, 2, 3, 4, 5	

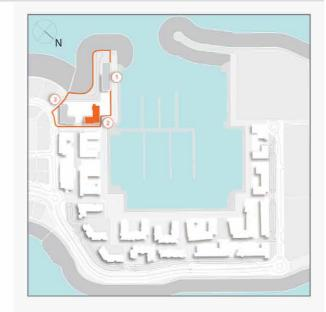


UNIT NO.			JITE REA	350000	CONY REA		TAL REA		
			SQM	SQFT	SQM	SQFT	SQM	SQFT	
109	209	309	68.90	00.00	741.62	6.99	75.24	75.89	816 87
409	508			741.63	0.99	75.24	/5.89	010.07	





1 BEDROOM		APARTM	ENT TYPE 5
BUILDING 2	-	LEVEL	2, 3, 4, 5, 6



UNIT NO.			JITE REA		CONY REA	1992	NTAL REA	
			SQM	SQFT	SQM	SQFT	SQM	SQFT
	201		69.00	742.71	4.27	45.96	73.27	788.67
301	401	501	68.99	740.00	45.00	73.26	700 50	
601		66.99	742.60	4.27	45.96	13.20	788.56	

PORT DE LA MER Le Ciel

09

LEVEL 4

03 04

LEVEL 2

LEVEL 1

09 0 08 07

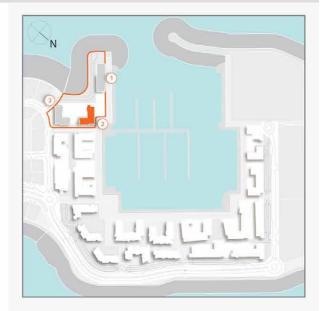
02

02

1

1 01 4

-09

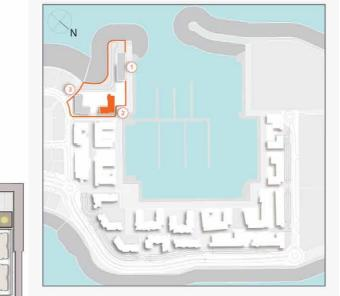




UNIT NO.		1000	REA	BALCONY AREA		TOTAL AREA	
		SQM	SQFT	SQM	SQFT	SQM	SQFT
101	202	105.87	1139.58	13.97	150.37	119.84	1289.95
302	402	105.88	1139.68	13.97	150.37	119.85	1290.05

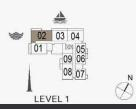
2 BEDROOM APARTMENT TYPE 2 BUILDING 2 - LEVEL 1





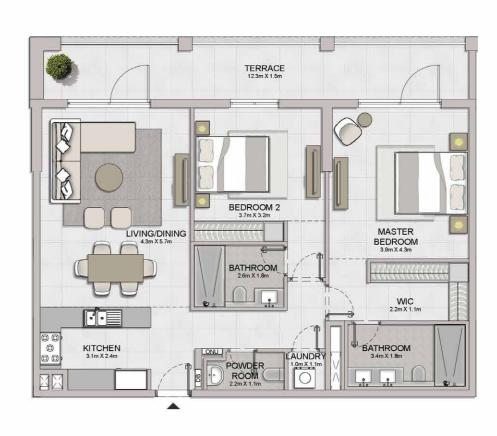


UNIT NO.		JITE REA	201903	CONY REA	TOTAL AREA	
	SQM	SQFT	SQM	SQFT	SQM	SQFT
102	143.78	1547.64	14.02	150.91	157.80	1698.55



Disclaimer: Plans, details and unit orientation included are indicative only and are subject to change by the developer/seller at its sole discretion without notice and/or liability. All images, including features, finishes, furnishings, view and scale are illustrative only. Final areas, orientation, dimensions, layout and materials may differ from those stated.

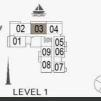
PORT DE LA MER Le Ciel

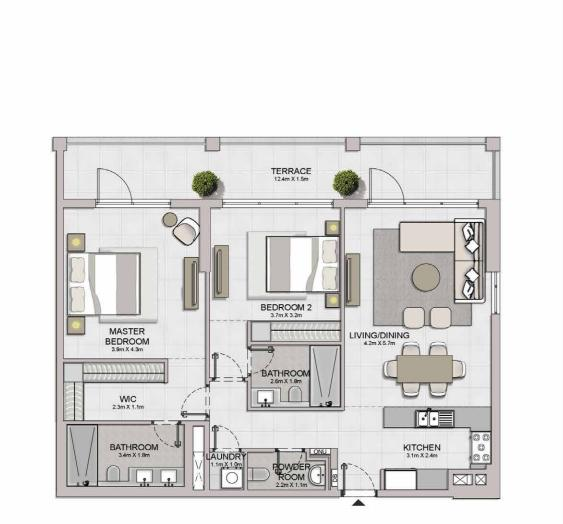


2 BEDROOM APARTMENT TYPE 3 BUILDING 2 - LEVEL 1

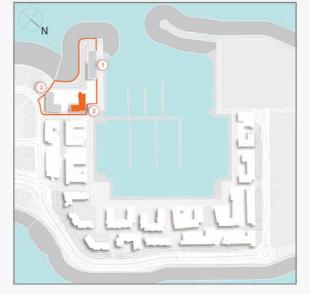


UNIT NO.		JITE REA	201903	.CONY REA	TOTAL AREA	
	SQM	SQFT	SQM	SQFT	SQM	SQFT
103	104.46	1124.40	21.74	234.01	126.20	1358.41





BEDROOM		APARTME	ENT	TYPE 4
BUILDING 2	-	LEVEL	1	

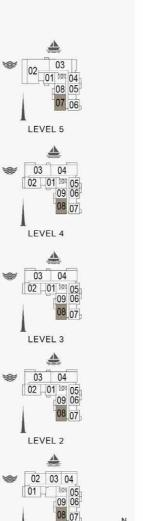


UNIT NO.		JITE REA	201203	CONY REA	TOTAL AREA	
	SQM	SQFT	SQM	SQFT	SQM	SQFT
104	103.95	1118.91	21.65	233.04	125.60	1351.95



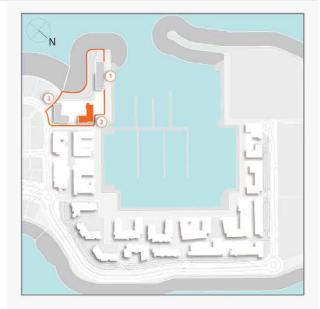
LEVEL 1

PORT DE LA MER Le Ciel



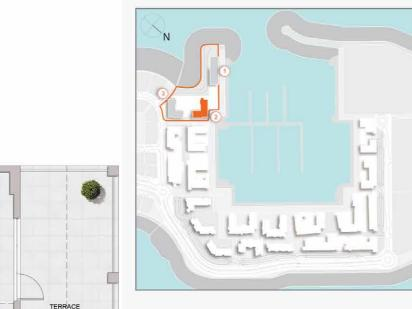


2 BEDROOM APARTMENT TYPE 5 **BUILDING 2** - LEVEL 1, 2, 3, 4, 5



UNIT NO.		SUITE AREA		BALCONY AREA		TOTAL		
			SQM	SQFT	SQM	SQFT	SQM	SQFT
108	208	308	104 40	1123.75	6.99	75.24	111.39	1198 99
408		104.40	1123.75	0.99	/ 5.24	111.39	1198.99	
	507		104.83	1128.38	6.99	75.24	111.82	1203.62

2 BEDROOM APARTMENT TYPE 6 BUILDING 2 - LEVEL 5



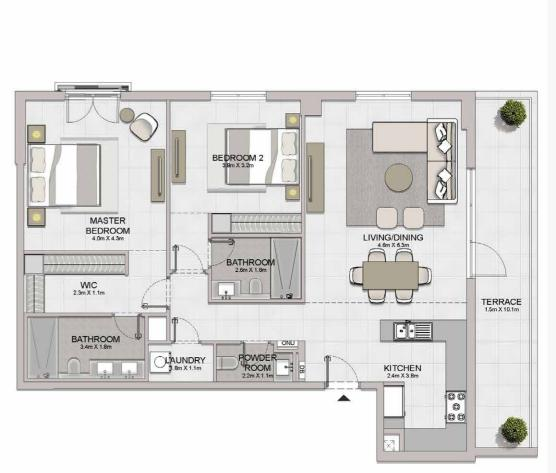


UNIT NO.	SUITE AREA		BALCONY AREA		TOTAL AREA	
	SQM	SQFT	SQM	SQFT	SQM	SQFT
503	147.69	1589.72	35.70	384.27	183.39	1973.99



Disclaimer: Plans, details and unit orientation included are indicative only and are subject to change by the developer/seller at its sole discretion without notice and/or liability. All images, including features, finishes, furnishings, view and scale are illustrative only. Final areas, orientation, dimensions, layout and materials may differ from those stated.

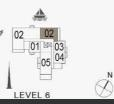
PORT DE LA MER Le Ciel



2 BEDROOM APARTMENT TYPE 7 BUILDING 2 - LEVEL 6

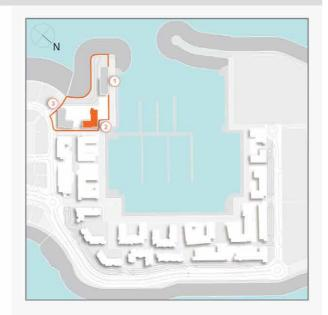


UNIT NO.		JITE REA	201903	CONY REA	TOTAL AREA	
	SQM	SQFT	SQM	SQFT	SQM	SQFT
602	114.35	1230.85	17.64	189.88	131.99	1420.73

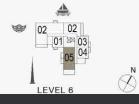




2 BEDROOM APARTMENT TYPE 8 BUILDING 2 - LEVEL 6



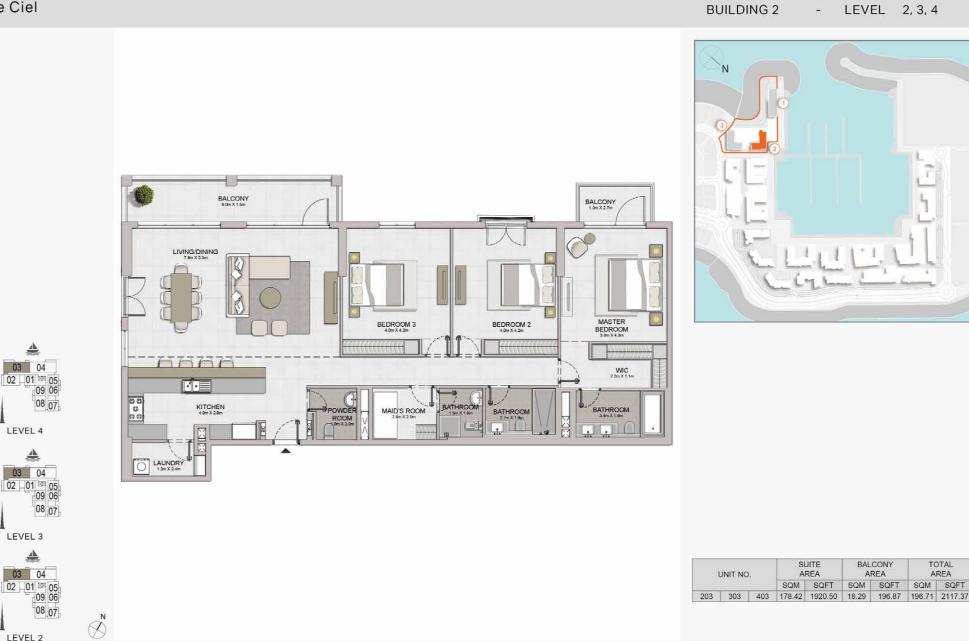
UNIT NO.		JITE REA		CONY REA	TOTAL AREA		
	SQM	SQFT	SQM	SQFT	SQM	SQFT	
605	140.67	1514.16	47.06	506.55	187.73	2020.7	



Disclaimer: Plans, details and unit orientation included are indicative only and are subject to change by the developer/seller at its sole discretion without notice and/or liability. All images, including features, finishes, furnishings, view and scale are illustrative only. Final areas, orientation, dimensions, layout and materials may differ from those stated.

02

PORT DE LA MER Le Ciel



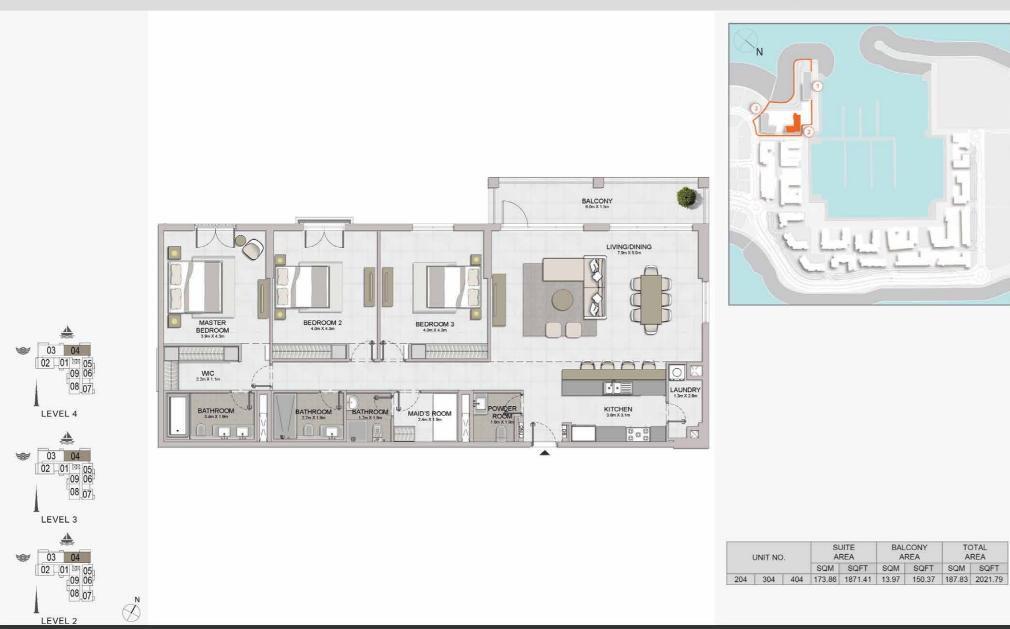
3 BEDROOM

APARTMENT TYPE 1

TOTAL AREA

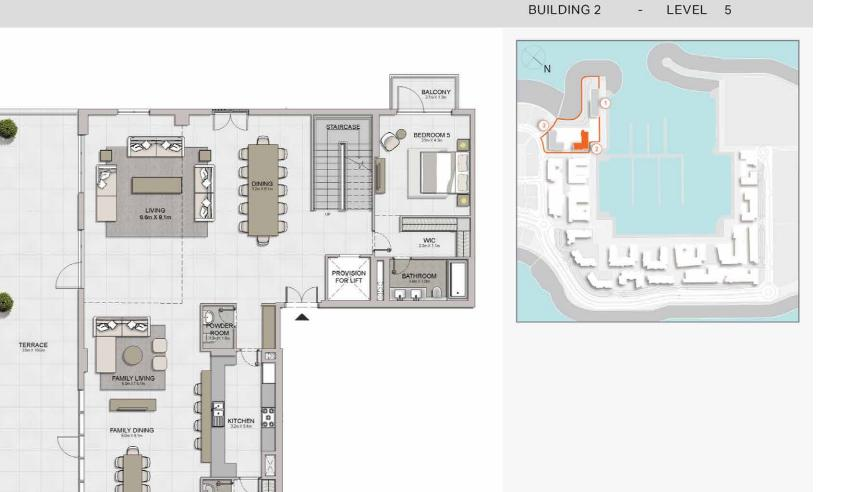


3 BEDROOM APARTMENT TYPE 2 **BUILDING 2** - LEVEL 2, 3, 4



Disclaimer: Plans, details and unit orientation included are indicative only and are subject to change by the developer/seller at its sole discretion without notice and/or liability. All images, including features, finishes, furnishings, view and scale are illustrative only. Final areas, orientation, dimensions, layout and materials may differ from those stated.

PORT DE LA MER Le Ciel



5 BEDROOM

APARTMENT TYPE 1

07 0 LEVEL 5

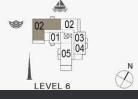
UNIT NO.		JITE REA	1000200	CONY REA	TOTAL AREA	
	SQM	SQFT	SQM	SQFT	SQM	SQFT
502	493.68	5313.93	181.55	1954.19	675.23	7268.12

Disclaimer: Plans, details and unit orientation included are indicative only and are subject to change by the developer/seller at its sole discretion without notice and/or liability. All images, including features, finishes, furnishings, view and scale are illustrative only. Final areas, orientation, dimensions, layout and materials may differ from those stated.

MAID'S ROOM



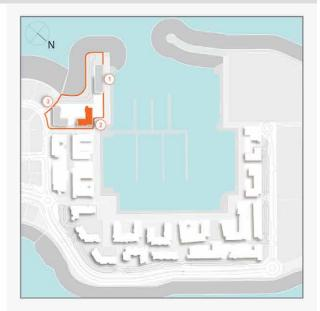
BALCONY 2/mx13m	N				
	UNIT NO.	SUITE AREA SQM SQFT	BALCONY AREA SQM SQFT	TOTA ARE	
	502		181.55 1954.19		



Disclaimer: Plans, details and unit orientation included are indicative only and are subject to change by the developer/seller at its sole discretion without notice and/or liability. All images, including features, finishes, furnishings, view and scale are illustrative only. Final areas, orientation, dimensions, layout and materials may differ from those stated.

PORT DE LA MER Le Ciel

5 BEDROOM APARTMENT TYPE 1 BUILDING 2 - LEVEL 7





	4	
ŧ		
76	02	
1		N
	EVEL 7	W.

UNIT NO.		JITE REA	BALCONY AREA		TOTAL AREA		
	SQM	SQFT	SQM	SQFT	SQM	SQFT	
502	493.68	5313.93	181.55	1954.19	675.23	7268.12	

FLOOR PLANS

BUILDING 3



PORT DE LA MER Le Ciel

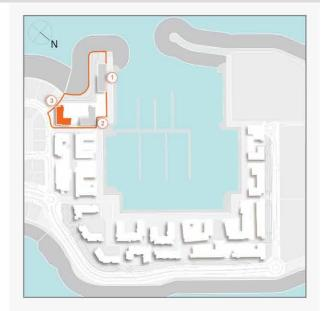
LEVEL 5

08 07 00

09 10 0 0 08 07 06

08 07 06





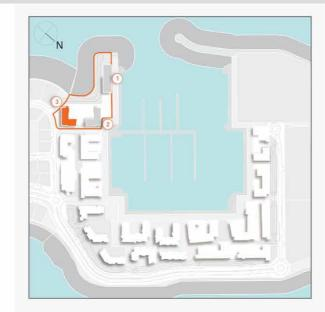


UNIT NO.			35	JITE REA	BALCONY AREA		TOTAL AREA	
			SQM	SQFT	SQM	SQFT	SQM	SQFT
101	201	301	68.61	700 54	6.99	75.24	75.60	813.75
401	501			68.61 738.51		75.24	75.60 813	013.75



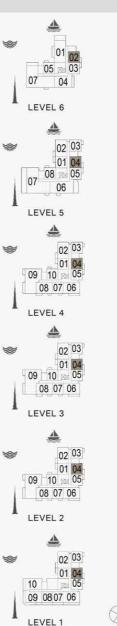


1 BEDROOM		APARTM	ENT TYPE 2
BUILDING 3	-	LEVEL	1, 2, 3, 4, 5



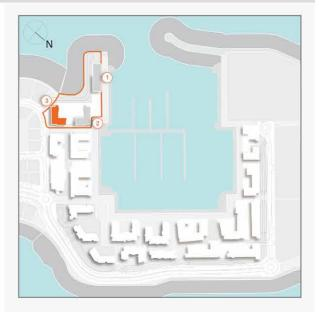
UNIT NO.			JITE REA		CONY REA		REA
		SQM	SQFT	SQM	SQFT	SQM	SQFT
	103	68.58	738.19	4.27	45.96	72.85	784.15
	203	68.65	738.94	4.27	45.96	72.92	784.90
303	403	68.64	738.83	4.27	45.96	72.91	784.80
	503	68.63	738.73	4.27	45.96	72.9	784.69

PORT DE LA MER Le Ciel

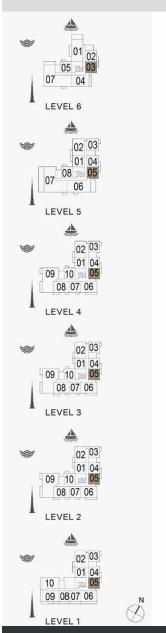




BEDROOM		APARTM	ENT TYPE 3
UILDING 3	-	LEVEL	1, 2, 3, 4, 5, 6

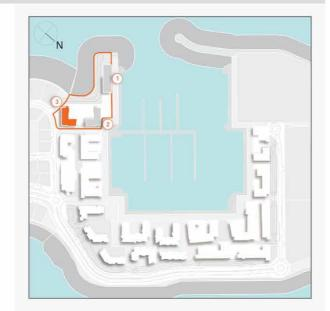


UNIT NO.			JITE REA	2765375	CONY REA	0.22	REA		
			SQM	SQFT	SQM	SQFT	SQM	SQFT	
104		68.79	740.45	5.41	58.23	74.20	798.68		
204	304	404	68.85	104 00.05	744.40	5.41	58.23	74.26	799.33
504	602			741.10	5.41	58.23	14.26	199.33	





BEDROOM		APARTM	ENT TYPE 4
BUILDING 3	-	LEVEL	1, 2, 3, 4, 5, 6

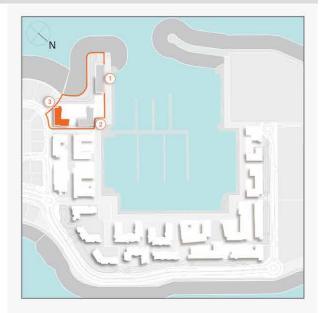


UNIT NO.			JITE REA	2686	CONY REA	0.9	DTAL REA
		SQM	SQFT	SQM	SQFT	SQM	SQFT
105	205	68.82	740.77	5.42	58.34	74.24	799.11
305	405	68.82	740.77	5.41	58.23	74.23	799.01
505	603	68.85	741.10	5.41	58.23	74.26	799.33

Disclaimer: Plans, details and unit orientation included are indicative only and are subject to change by the developer/seller at its sole discretion without notice and/or liability. All images, including features, finishes, furnishings, view and scale are illustrative only. Final areas, orientation, dimensions, layout and materials may differ from those stated.

4

PORT DE LA MER Le Ciel





UNIT NO.			JITE REA		CONY REA		NTAL REA
		SQM	SQFT	SQM	SQFT	SQM	SQFT
207	307	68.88	741.42	4.27	45.96	73.15	787.38
	407	68.90	741.63	4.27	45.96	73.17	787.60

Disclaimer: Plans, details and unit orientation included are indicative only and are subject to change by the developer/seller at its sole discretion without notice and/or liability. All images, including features, finishes, furnishings, view and scale are illustrative only. Final areas, orientation, dimensions, layout and materials may differ from those stated.

V

LIVING

BALCONY 2.7m X 1.3m

LAUNDRY 1.6m X 2.0m

BATHROOM 1.8m X 2.7m

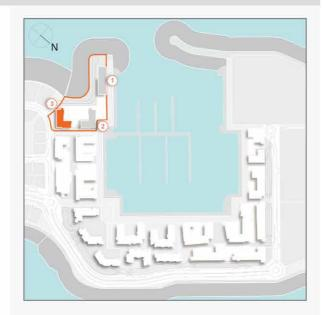
5

BEDROOM 4.2m X 3.9m

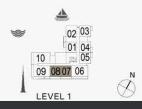
KITCHEN/DINING 2.8m X 3.2m

LAUN 1.5m X 1.8m X 2.7m BATHROOM 1.8m X 2.7m BEDROOM 3.9m X 4.2m		KITCHEN/DINING	
	TERRACE 8.2m X 1.5m		

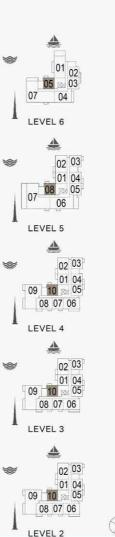
I BEDROOM		APARTMENT	TYPE 5A
BUILDING 3	-	LEVEL 1	

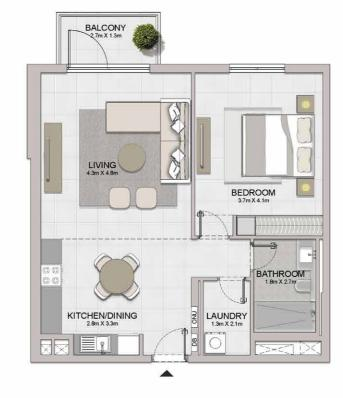


UNIT NO.			UITE REA	1000.000	CONY REA	TOTAL AREA	
		SQM	SQFT	SQM	SQFT	SQM	SQFT
107	108	68.88	741.42	14.49	155.97	83.37	897.39

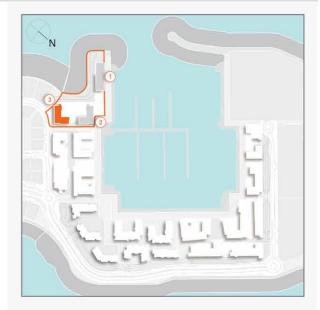


PORT DE LA MER Le Ciel





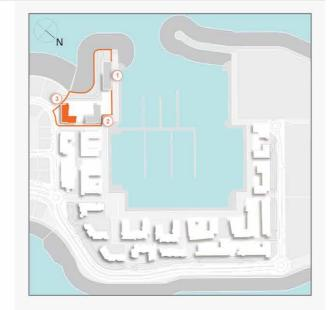
BEDROOM		APARTM	ENT TYPE 6	
BUILDING 3	-	LEVEL	2, 3, 4, 5, 6	



UNIT NO.		1.000	SUITE AREA		BALCONY AREA		TOTAL AREA	
			SQM	SQFT	SQM	SQFT	SQM	SQFT
210	310	410	68.82	740.77	4.07	45.96	73.09	786.73
508	605		00.02		4.27	45.96		



2 BEDROOM		APARTM	ENT TYPE 1
BUILDING 3	-	LEVEL	1, 2, 3, 4, 5



UNIT NO.		SUITE AREA		BALCONY AREA		TOTAL AREA		
			SQM	SQFT	SQM	SQFT	SQM	SQFT
102	202		104.19	1121.49	6.98	75.13	111.17	1196.62
302	402	502	104.20	1121.60	6.99	75.24	111.19	1196.84

Disclaimer: Plans, details and unit orientation included are indicative only and are subject to change by the developer/seller at its sole discretion without notice and/or liability. All images, including features, finishes, furnishings, view and scale are illustrative only. Final areas, orientation, dimensions, layout and materials may differ from those stated.

4

09

02 03

01 04

10 💿 05

08 07 06

LEVEL 4

4

09 10 🗠 05

08 07 06

LEVEL 3 02 03

02 03

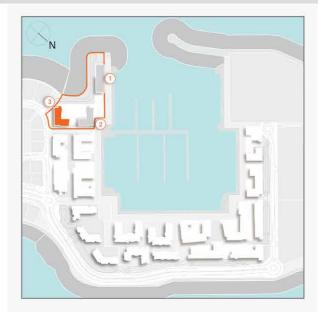
-01 04

09 10 05

08 07 06

LEVEL 2

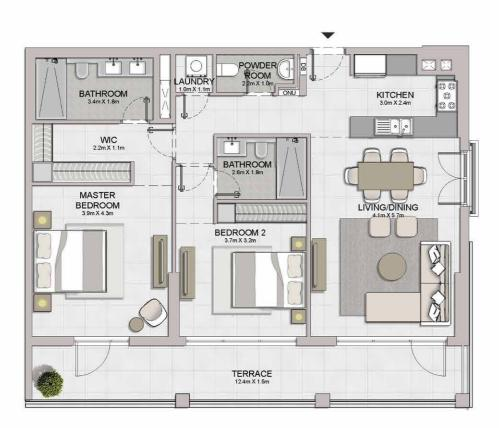
PORT DE LA MER Le Ciel

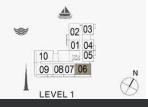




UNIT NO.		1.00	JITE REA	100000	CONY REA	TOTAL AREA	
		SQM	SQFT	SQM	SQFT	SQM	SQFT
206	406	104.17	1121.28	13.97	150.37	118.14	1271.65
	306	104.17	1121.28	13.98	150.48	118.15	1271.76

2 BEDROOM APARTMENT TYPE 2A BUILDING 3 - LEVEL 1





UNIT NO.	197.2	JITE REA	1000	CONY	TOTAL AREA	
	SQM	SQFT	SQM	SQFT	SQM	SQFT
106	104.23	1121.92	21.65	233.04	125.88	1354.96

Disclaimer: Plans, details and unit orientation included are indicative only and are subject to change by the developer/seller at its sole discretion without notice and/or liability. All images, including features, finishes, furnishings, view and scale are illustrative only. Final areas, orientation, dimensions, layout and materials may differ from those stated.

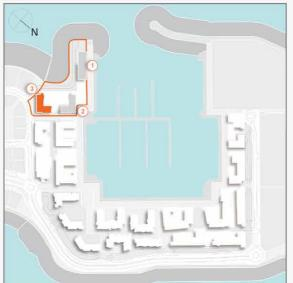
PORT DE LA MER Le Ciel

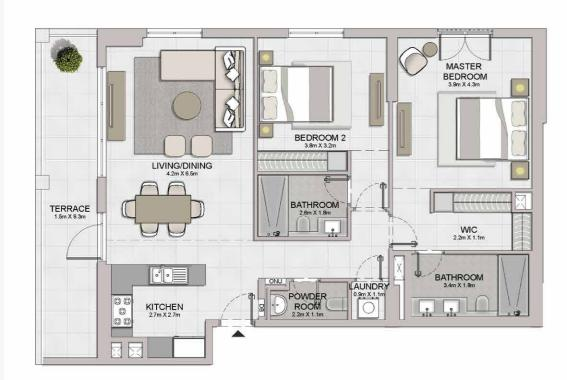
2 BEDROOM APARTMENT TYPE 3 BUILDING 3 - LEVEL 1



	KITCHEN		POWDER ROOM 2/m x 1.m ONU	LAUNDRY 13m X 1 fm	BATHROOM 34m X18m
TERRACE 1.5m X 9.5m			BATHROO 26m X18 BEDROO 3.7m X3.0		WIC 23m X1.1m MASTER BEDROOM 38m X4.3m
	TERRACE 28m X21m	1-	F 1	TERRACE 9.1m X 1.5m	

UNIT NO.		JITE REA		CONY REA	TOTAL AREA	
	SQM	SQFT	SQM	SQFT	SQM	SQFT
109	106.64	1147.86	42.98	462.63	149.62	1610.50







UNIT NO.	100	JITE REA	1000	CONY REA	TOTAL AREA	
	SQM	SQFT	SQM	SQFT	SQM	SQFT
110	107.20	1153.89	16.26	175.02	123.46	1328.91

4

LEVEL 4

4 02 03

02 03

01 04 09 10 🗠 05 08 07 06

01 04

02 03

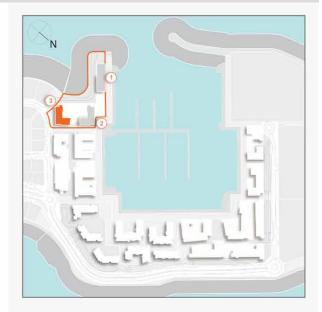
-01 04

09 10 20 05

08 07 0

LEVEL 2

PORT DE LA MER Le Ciel





UNIT NO.		- A 723	JITE REA	100.000	CONY REA	TOTAL AREA		
			SQM	SQFT	SQM	SQFT	SQM	SQFT
208	308	408	104.13	1120.85	11.60	124.86	115.73	1245.71

2 BEDROOM APARTMENT TYPE 6 BUILDING 3 - LEVEL 5



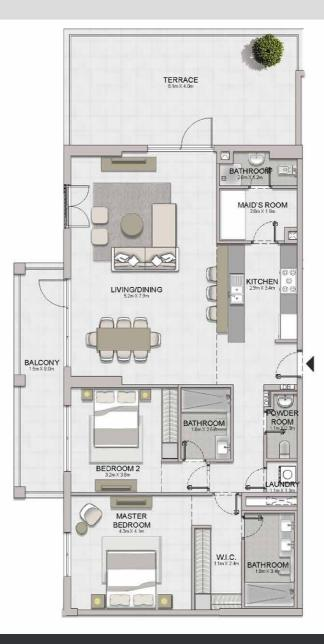


UNIT NO.	0.73	SUITE AREA		BALCONY AREA		TOTAL AREA	
	SQM	SQFT	SQM	SQFT	SQM	SQFT	
506	147.68	1589.61	40.40	434.86	188.08	2024.48	

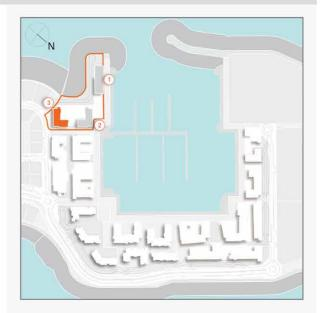
Disclaimer: Plans, details and unit orientation included are indicative only and are subject to change by the developer/seller at its sole discretion without notice and/or liability. All images, including features, finishes, furnishings, view and scale are illustrative only. Final areas, orientation, dimensions, layout and materials may differ from those stated.



PORT DE LA MER Le Ciel



2 BEDROOM APARTMENT TYPE 7 BUILDING 3 - LEVEL 6



UNIT NO.		JITE REA	BALCONY AREA		TOTAL AREA	
	SQM	SQFT	SQM	SQFT	SQM	SQFT
601	139.68	1503.50	49.50	532.81	189.18	2036.32

07 LEVEL 6



UNIT NO.	1.77	JITE REA	BALCONY AREA		TOTAL AREA	
	SQM	SQFT	SQM	SQFT	SQM	SQFT
604	112.80	1214.17	14.32	154.14	127.12	1368.31



Disclaimer: Plans, details and unit orientation included are indicative only and are subject to change by the developer/seller at its sole discretion without notice and/or liability. All images, including features, finishes, furnishings, view and scale are illustrative only. Final areas, orientation, dimensions, layout and materials may differ from those stated.

PORT DE LA MER Le Ciel

02 03

02 03

02 03

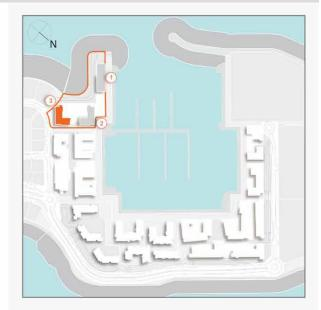
08 07 06 LEVEL 4

08 07 06

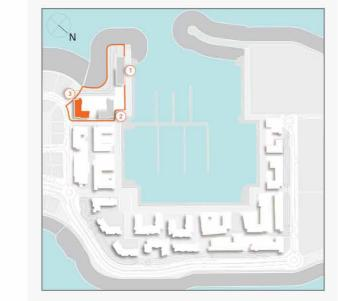
LEVEL 3

LEVEL

MASTER BEDROOM BATHROOM W.I.C. 24m×15m BALCONY 15m×8.0m LIVING/DINING ROOM **3 BEDROOM** APARTMENT TYPE 1 **BUILDING 3** - LEVEL 2, 3, 4

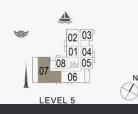


UNIT NO.		SUITE AREA		BALCONY AREA		1853	DTAL REA
		SQM	SQFT	SQM	SQFT	SQM	SQFT
	209	195.12	2100.25	21.30	229.27	216.42	2329.53
309	409	195.11	2100.15	21.30	229.27	216.41	2329.42





UNIT NO.		JITE REA	BALCONY AREA		TOTAL AREA	
	SQM	SQFT	SQM	SQFT	SQM	SQFT
507	492.10	5296.92	181.27	1951.17	673.37	7248.09





PORT DE LA MER Le Ciel



5 BEDROOM APARTMENT TYPE 1 BUILDING 3 - LEVEL 6

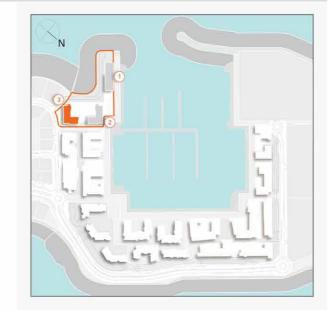


UNIT NO.		JITE REA	BALCONY AREA		TOTAL AREA	
	SQM	SQFT	SQM	SQFT	SQM	SQFT
507	492.10	5296.92	181.27	1951.17	673.37	7248.09

LEVEL



BEDROOM		APARTMENT TYPE 1	
BUILDING 3	-	LEVEL 7	



UNIT NO.	1.1	JITE REA	BALCONY AREA		TOTAL AREA	
	SQM	SQFT	SQM	SQFT	SQM	SQFT
507	492.10	5296.92	181.27	1951.17	673.37	7248.09

